CONSOLIDATED TRANSPORTATION SERVICE AGENCY

OPERATIONS PROGRAM & BUDGET FY 2018/19

FOR THE

FRESNO URBAN CTSA FRESNO RURAL CTSA

Prepared By:

Fresno Economic Opportunities Commission Transit Systems 3110 W. Nielsen Fresno, CA 93706

Submitted May 8, 2018

The Fresno Economic Opportunities Commission Transit Systems CONSOLIDATED TRANSPORTATION SERVICE AGENCY

OPERATIONS PROGRAM & BUDGET

2018/2019 Board of Directors

Celeste Cabrera Juanita Veliz Daniel T. Parra Daniel Martinez Lisa Nichols Debbie Darden Catherine Robles Linda R. Hayes Pastor B.E. McAlister Michael Reyna

Lee Ann Eager

Tito A. Lucero Deanna Mathies LeRoy Candler Jimi Rodgers Maiyer Vang Angie Isaak Nathan Alonzo Jerome Countee Barigye McCoy Richard Keyes Charles Garabedian, Jr.

Chief Executive Officer Fresno EOC:

Transit Systems Director:

Transit Systems Business Manager:

Brian Angus Monty Cox

Mark Allen

Draft Submitted: Initial 45 Day Review: May 8, 2018

May 8, 2018

Proposed Adoption:

June 30, 2018

TABLE OF CONTENTS

Page
SECTION I
NTRODUCTION 5
SECTION II
MANAGEMENT SUMMARY 6
SECTION III
GOALS, OBJECTIVES AND POLICIES10
SECTION IV
OVERVIEW OF CTSA SERVICES13
1. Urban and Rural CTSA Designations 13 2. Description of Urban CTSA Services 13 3. Description of Rural CTSA Services 14 4. Status of Urban and Rural Operational Objectives 14 A. Centralized Administration 14 B. Consolidation of Funding 15 C. Centralized Dispatch 15 D. Centralized Maintenance 16 E. Drivers Training and Safety 18 F. Combined Purchasing 20 SECTION V
A. Productivity Performance Evaluation/Triennial Performance Audit
 Productivity Evaluation Recommendation and Progress
SECTION VI
THE FRESNO URBAN CTSA
THE FRESNO RURAL CTSA28

		Background					
	2. [Description of CTSA Services in Rural Fresno County/TDA Supported	29				
	F	A. Fresno Rural Timesharing and Ridesharing Services	30				
	B. Fresno Rural Consolidated Services						
	3. P	roposed FY 2018/19 Budget	32				
SECTIO	ON VIII						
	FCR	TA-GENERAL PUBLIC TRANSIT SERVICES (FCRTA Contracts)	32				
SECTION	ON IX						
	SERVICE IMPROVEMENT PROGRAM URBAN AND RURAL 2018/2019						
		ervice Improvement Program Objectives					
		. General Administration	35				
	Е						
	C	. Operations					
	E	Service Planning/Program Development					
	E		37				
	F						
	(
SECTIO							
	AWA	RDS AND ACCOLADES	38				
SECTIO	וע ואר						
SECTIO	וא אוכ	FRESNO COUNTY COORDINATED HUMAN RE	COLUDOR				
	TRAN	IPORTATION PLAN					
	INA	TONTATION FLAN	39				
SECTIO	IIX NC						
	CTSA	MEMORANDUM OF UNDERSTANDING STATUS	40				
SECTIO	IIIX NC						
	PERS	ONNEL MANAGEMENT	42				
CVLUS	ITC						
EXHIBI	113	Valida Daetas CTCA	-				
14		Vehicle Roster CTSA					
Α.		III ID LOTOLO :					
B.		Urban and Rural CTSA Services					
В. С.		Dispatch Calls Graph	46				
B. C. D.		Dispatch Calls Graph Urban and Rural Ridership Data	46 47				
B. C. D. E.		Dispatch Calls Graph Urban and Rural Ridership Data Urban and Rural Performance Indicators	46 47 48				
B. C. D. E. F.		Dispatch Calls Graph Urban and Rural Ridership Data Urban and Rural Performance Indicators Urban CTSA Revenue – 2015/16, 2018/19	46 47 48 49				
B. C. D. E. F.		Dispatch Calls Graph Urban and Rural Ridership Data Urban and Rural Performance Indicators Urban CTSA Revenue – 2015/16, 2018/19 Urban CTSA Expenditures – 2015/16, 2018/19	46 47 48 49				
B. C. D. E. F. G.		Dispatch Calls Graph Urban and Rural Ridership Data Urban and Rural Performance Indicators Urban CTSA Revenue – 2015/16, 2018/19 Urban CTSA Expenditures – 2015/16, 2018/19 Fresno Rural CTSA Revenue – 2015/16, 2018/19	46 47 48 49 50				
B. C. D. E. F. G. H.		Dispatch Calls Graph Urban and Rural Ridership Data Urban and Rural Performance Indicators Urban CTSA Revenue – 2015/16, 2018/19 Urban CTSA Expenditures – 2015/16, 2018/19 Fresno Rural CTSA Revenue – 2015/16, 2018/19 Fresno Rural CTSA Expenditures - 2015/16, 2018/19	46 47 48 49 50 51				
B. C. D. E. F. G. H.		Dispatch Calls Graph Urban and Rural Ridership Data Urban and Rural Performance Indicators Urban CTSA Revenue – 2015/16, 2018/19 Urban CTSA Expenditures – 2015/16, 2018/19 Fresno Rural CTSA Revenue – 2015/16, 2018/19 Fresno Rural CTSA Expenditures - 2015/16, 2018/19 Urban Cost Comparisons 2015/16, 2018/19	46 47 48 49 50 51 52				
B. C. D. E. F. G. H.		Dispatch Calls Graph Urban and Rural Ridership Data Urban and Rural Performance Indicators Urban CTSA Revenue – 2015/16, 2018/19 Urban CTSA Expenditures – 2015/16, 2018/19 Fresno Rural CTSA Revenue – 2015/16, 2018/19 Fresno Rural CTSA Expenditures - 2015/16, 2018/19	4647484950515253				

SECTION I. INTRODUCTION

The Consolidated Transportation Service Agency (CTSA) *Operations Program and Budget* (OPB) for the Fresno Metropolitan Area and Rural Fresno County has been developed by the Fresno Economic Opportunities Commission (FRESNO EOC) in cooperation with the Fresno Council of Governments (COG) and it's co-designates, the City of Fresno (Fresno Area Express/FAX) and the Fresno County Rural Transit Agency (FCRTA).

The OPB is intended to serve the following purposes:

- 1. Provide a program of operations, including an implementation schedule for new and/or modified services and a program budget for CTSA coordinated and consolidated social service transportation services for the program year July 1, 2018 through June 30, 2019.
- 2. Serve as a resource document for local-elected officials, social service agencies and the general public.
- 3. Demonstrate the CTSA's compliance with Section 99275.5 of the Public Utilities Code concerning Transportation Development Act (TDA) Local Transportation Funds (LTF) Article 4.5 claim evaluation criteria and required findings and with the COG Assembly Bill *AB 120Action Plan* adopted February 1982 and as amended in April 1990.
- 4. Document efforts to improve coordination and consolidation of social service transportation services in order to:
 - a. Demonstrate compliance with Chapter 1120 of the 1979 California Statutes by addressing and substantiating which of the coordination benefits specifically listed in the legislation should be pursued by the co-designated CTSA's in the Fresno Metropolitan Area and Rural Fresno County.
 - b. Create additional opportunities to utilize supplemental grant funding available from federal, state and local assistance programs to support social service transportation services by demonstrating that "coordination criteria" have been addressed.

SECTION II: MANAGEMENT SUMMARY 2018/2019

Overall Budget

The Draft Operations Budget for 2018/2019 totals \$2,106,474 for the Rural CTSA and \$3,701,100 for the Urban CTSA. These figures are nearly the same as the 2017/2018 year with the rural increasing by just 1.5% and the urban increasing by just 0.9%. Combined, the overall Rural and Urban Budget for 2018/2019 is \$5,807,574. The Urban budget does have a Capital revenue projection of \$460,776 for FY 2017/18 which is late in getting approved by FTA; however, the Fresno COG projects it will still be received. This represents the pending funding approval for the FTA 5310 Capital grant. We hope to receive word on the actual funding during the summer of 2018 if not sooner.

Planned Revenue

The Rural CTSA shows an overall very slight increase in funding in the social service and TDA revenues. The Urban CTSA operational revenue has remained constant. A capital grant, as stated above, is pending approval later in the summer of 2018.

Planned Expenditures

Expenditures in both the Urban and Rural CTSA have been projected to include an increase in labor cost effective May 1, 2018. A contingency is budgeted for uncontrollable expenses such as fuel and vehicle maintenance costs. Some transportation agreements were negotiated with a fuel surcharge rate as part of the reimbursement to help offset this unforeseen cost fluctuation. Overall expenses have been budgeted as conservatively as possible given the tight funding restraints presented.

TDA 4.5 Funds and Grants

The TDA 4.5 funding is allocated on the estimated Sales Tax Revenues for Fresno County and approved by the Fresno Council of Governments. In the upcoming fiscal period, 2018/2019, the TDA 4.5 funds increased slightly from 2017/2018. Urban TDA 4.5 funds and Rural TDA 4.5 funds both increased by 2.5 percent. The CTSA applies for the FTA 5310 vehicle grant each year. In the 2016/2017 FTA grant cycle Fresno EOC has applied for six (6) vehicle replacements. This award is still pending approval by the Federal Transit Administration.

Service Contract Changes

The following major service changes are noted for the upcoming FY 2018/2019.

 Head Start Federal Funding was increased slightly resulting in an increase of Head Start School Bus services for the 2018/2019 School Year. The result of this proposed increase is included in this Budget. In 2013/2014 eight initial Head Start sites were eliminated due to the federal sequestration. Head Start is slowly reinstating some of its reduced services in the last two fiscal periods.

Some senior center sites were relocated or eliminated; this created a small decrease in
overall senior center transportation costs. The Pinedale senior center was initially
eliminated due to very little senior ridership; one to two seniors on average attended daily.
Del Rey senior center and Hinton senior center had its seniors relocate to the Sanger
senior center and the Mary Ellen Brown senior center respectfully. There has been very
little change in FMAAA funded services since this reduction in service level.

CTSA Service Contracts

	Pr	ojected		
Customer	Re	venue	Service	Area
CVRC	\$ 2	2,812,300	Developmentally Disabled	Urban & Rural
EOC Meal Delivery	\$	353.060	Elderly	Urban & Rural
EOC Head Start	\$	583,600	Student Transportation / Meals	Urban & Rural
Fresno CalWorks	\$	403,620	Disadvantaged Transportation	Urban
Senior Citizens Villag	e \$	2,500	Elderly	Urban
Nikkei Senior Center	*		Elderly	Urban
(*Driver provided by Nikkei)				
Soul School	*		Student Transportation	Urban
(* assist with bus tokens)				

Vehicle Procurement

The 2017/2018 cycle is being administered by the Fresno COG offices. The CTSA applied for six (6) vehicles. The application has been submitted and federal approval is pending. Proposed funding is \$368,621 in FTA funds and \$92,155 in State Toll credit use.

Vehicle Inventory

The CTSA fleet, as of April 15, 2018, consists of the following:

Number of Vehicles	Description	Fuel Type
29	School Buses	Diesel
59	Wheelchair Cutaway Vans	Gasoline
5	Small Mini-Vans	Gasoline
31	Meal Delivery Vans	Gasoline
123	Total Vehicles	

Complete Vehicle Inventory Detail is found in Exhibit A.

Personnel

With the retirement of the Transit Systems and Food Service Director, the position was split and two new Directors were hired. The new Food Service Director, as well as other food service employees, are not included in the OPB. The Food Service Drivers are part of the OPB. In

addition, the Business Manager retired and the position was changed to an Operations & Financial Supervisor. The CTSA, as of May 5, 2018 is staffed as follows:

- 1 Transit Systems Director
- 1 Operations & Financial Supervisor
- 6 Operational Supervisors
- 2 Vehicle Maintenance Managers
- 1 Route Planner/Scheduler
- 11 Dispatchers
- 107 Drivers (includes relief staff)
 - 2 Vehicle Detailers
 - 2 Maintenance Shuttle Drivers
 - 8 Mechanics/Technician (Vehicle and CNG)
 - 1 Janitor/Weekend Wash Lead
- 142 Total

Looking Back 2017/18

2017/2018 Fiscal Year proved to be a leveling year as budgets did not decline nor increase. The largest contract, CVRC, received a 10% increase in the rate per consumer; however, the number of consumers remained the same. Costs have increased with the installation of a bargaining union; however, this will be offset by the increase in rate reimbursement for all rural CVRC consumer rides. The JARC funds from prior years are no longer available, making the CVRC rate increase crucial to continued service level stability.

The cost of fuel continues to be volatile, with an increase in state fuel taxes. Service levels with our contracts continue to be nearly the same as the previous year, with a continuing slight decrease in the senior transportation, due to some senior site adjustments in transportation.

Meal delivery service levels, have remained at a constant level for the upcoming period. With the recent award of all Home Delivered and In-center meal contracts from the Fresno Madera Area Agency on Aging (FMAAA) the volumes are set for 2018/19.

Looking Ahead 2018/2019

The 2018/2019 year will be another challenging year as budget constraints continue to keep pressure on as funding sources for disabled and elderly programs. With the CVRC increase in funding part of the uncertainty has improved; however, all programs are listed as potential reductions under the new federal administration. Past sequestration and its effects on the local budget continue to have a significant impact in the areas of Head Start transportation, as well as senior service transportation.

Fuel prices have not stabilized and continue to create concerns, as prices rise and fall based on market demands. It remains a significant part of the budget. In addition, increased fuel taxes will also need to be absorbed.

CVRC did provide an increase for Department of Social Services funding for the Central Valley Regional Center in 2017 of about 10%. CTSA will continue to negotiate with its entire social service contracts for increases to balance the subsidy in LTF funding.

The CTSA will evaluate strategies in an effort to seek new contracts in 2018/2019. We are negotiating with the Veterans Home of California Fresno to provide weekly trips for their residents to various activities. Several small communities have partnered with Fresno EOC to provide special service, such as Cantua Creek, Huron, and Kerman. These Cities have approached FEOC to partner with them in new grant opportunities aimed at providing targeted transportation services.

FCRTA has decided to complete a Request for Proposal process. Fresno EOC will be providing a proposal to continue providing the Public Transit services for Fresno County. If successful, this process will result in increased funding for increased staffing and wages needed to comply with the RFP requirements. The RFP also includes plans to move the operation to a new agency-owned facility in small community 10 miles south of Fresno.

First Aid and CPR training will generate revenue for 2018/2019 and the CTSA will continue the maintenance contract for the ARC of Fresno and Madera Counties.

In 2016 the Fresno Council of Governments requested to discuss with FEOC the Taxi Script program. Specifically, they wanted to know if FEOC could improve on the program in any way. This service will continue in the 2018/19 fiscal year, with the possibility of expanding into other communities.

SECTION III. GOALS, OBJECTIVES AND POLICIES

The Fresno Urban and Fresno Rural CTSA have adopted the primary CTSA goals, objectives and policies delineated in Chapter 1120 of the 1979 California Statutes and the Assembly Bill 120 Action Plan. These are as follows:

GOAL:

PROVIDE SAFE, RELIABLE TRANSPORTATION FOR AGENCIES BY PROMOTING IMPROVED COORDINATION AND CONSOLIDATION OF AVAILABLE RESOURCES.

OBJECTIVES:

- 1. Centralize administration to eliminate duplicative administrative requirements.
- 2. Identify and consolidate all sources of funding to provide more effective and cost-efficient services.
- 3. Centralize dispatching for more efficient vehicle use.
- 4. Centralize maintenance for adequate, regular and more cost-effective vehicle maintenance.

- 5. Implement an exemplary driver-training program for safer vehicle operation and lower insurance costs.
- 6. Combined purchasing and pricing bid/quotes for more effective cost savings.

POLICIES:

- 1. Any centralized administration shall utilize, to the maximum extent possible, existing public and private administrative capabilities and expertise.
- 2. The following policies provide a framework for developing a sound public transportation system throughout Fresno County. They expand upon previously stated overall Regional Transportation Plan (RTP) goals, objectives and policies and are more specifically targeted toward the public and social services transportation system.
 - A. Continue to pursue expanded federal, state and local funding for both public and social service transportation.
 - B. Provide transportation to the eligible agencies within defined service areas, focusing on transportation needs of low-income, elderly and disabled persons.
 - C. Support coordination and consolidation of social service transportation and promotes effective and efficient use of existing resources.
 - D. Encourage safety, appropriate frequency of bus service, reasonable fares and the provision of adequate service to satisfy transportation needs which are determined to be reasonable to meet.
 - E. Incorporate a variety of public transportation services and vehicles, as warranted, throughout the County.
 - F. Encourage the private sector to engage in the provision of public transportation services.
 - G. Advantages and disadvantages of projects are considered; factors include economic, environmental and social factors.
- 3. Existing sources of funding utilized prior to the Social Service Transportation Improvement Act (Assembly Bill 120) shall, to the maximum extent possible, be continued.
- 4. Consolidation of services shall, to the maximum extent possible, utilize existing agency operating and maintenance personnel and expertise.
- 5. The COG shall utilize its regulatory role over Transportation Development Act (TDA) funds by monitoring and evaluating the performance of the CTSA's through the TDA claim process, an annual financial audit, an annual productivity evaluation, a triennial performance audit, and the CTSA's compliance with the AB 120 Action Plan.
- 6. The COG, as part of its on-going transportation planning process, which includes review by various technical committees, shall review CTSA designates' compliance with the AB 120 Action Plan annually, at a minimum.

- 7. The COG shall review, through the Executive Order 12372 review process the transportation services offered by social service agencies and their appropriate comments and finding encouraging their participation with the CTSA's, as part of the final A-95 Clearinghouse commentary.
- 8. The COG shall encourage members to evaluate their financial commitments to local social service projects (which either in full or in part provides transportation services) and make appropriate recommendations for proper coordination with the CTSA in order to maximize the effective use of local transportation dollars.
- 9. Overall TDA/LTF Article 4.5 funds shall not be expended without the minimum match requirement with other available funds to the CTSA.
- 10. CTSA's shall be required to maintain, at a minimum, an overall firebox revenue-to-operating cost ratio of fifty-five percent (55%) for all CTSA transportation services. The required fare box revenue may consist of fares, donations and/or social service agency revenues.
- 11. CTSA services shall be evaluated annually by the COG's Social Services
 Transportation Advisory Council (SSTAC) Productivity Evaluation Committee.
 SSTAC evaluation shall include recommendations regarding changes and improvements in existing CTSA services. The SSTAC shall be responsible for reviewing performance standards to be used in the evaluation process. Performance standards shall take into consideration the special needs that are being responded to by the CTSA and also the goals of AB 120. The SSTAC evaluation process shall take place prior to the annual submission of the OPB to the COG to allow for the inclusion of any SSTAC recommendations in the OPB.
- 12. All new services initiated by the CTSA will be subject to a one-year evaluation process. Each new service will be required to meet specified performance objectives. Public transit operated under contract with the CTSA shall be subject to the performance standards and evaluation process used for transit systems operated directly by FCRTA member agencies and other private contractors. The first three months of operations will be utilized to establish and market the new service. Modifications to the service, if appropriate, will be recommended and implemented during this time. If, after nine months, it is the opinion of the SSTAC that the service will not meet performance standards, the SSTAC may recommend that the service be discontinued. If the service is to be terminated, the period between nine and twelve months will be used to provide and orderly phase out.

SECTION IV: OVERVIEW OF CTSA SERVICES

1. URBAN AND RURAL CTSA DESIGNATIONS

COG has co-designated the City of Fresno (FAX) and FRESNO EOC as the CTSA for the Fresno Metropolitan Area. FCRTA and FRESNO EOC are the CTSA co-designates for Rural Fresno County as the Fresno and Rural CTSA's. These agencies are responsible for working toward improved social service transportation through coordination and consolidation of transportation services. The Fresno Urban and Rural CTSA's also are to work to achieve the following six objectives.

- A. Centralized Administration
- B. Consolidated Funding
- C. Centralized Dispatching
- D. Centralized Maintenance
- E. Driver Training Programs
- F. Combined Purchasing

FRESNO EOC is the administrator and operator of the Fresno Urban and Rural CTSA services and as the lead social service agency FRESNO EOC provides liaison with the social service agencies participating in the Fresno Urban and Rural CTSA program. The City of Fresno and FCRTA, as public agencies, provide public accountability for CTSA operations.

The Fresno Urban and Rural CTSA is composed of various social service agencies operating various social service programs. Occasional activities (i.e., special trips not funded by TDA monies) are not included in calculations and statistics. The Fresno Urban and Rural CTSA attempts to maximize resource utilization while responding to needs through the coordination of existing resources combined with new resources.

2. DESCRIPTION OF URBAN CTSA SERVICES

The FRESNO EOC, as lead social service agency, is responsible for coordinating and consolidating the transportation services of social service agencies. Responsibilities include the following:

- A. Development of social services transportation data
- B. Needs assessment
- C. Implementation strategy for consolidated/coordinated operations
- D. Contractual relationships
- E. Overall administration of urban and social service transportation operations

As a claimant of TDA/LTF Article 4.5 funds, FRESNO EOC is a fiscal agent for Fresno Urban CTSA operations involving participating social service agencies in the Fresno Metropolitan Area.

Services which comprise the Fresno Urban CTSA are shown on **Exhibit B**. Further detail on the Urban CTSA services is provided in section.

3. DESCRIPTION OF RURAL CTSA SERVICES

The FRESNO EOC and FCRTA, as co-designated CTSA's, have jurisdiction in the Rural Fresno County Area. FRESNO EOC is the lead agency responsible for overall program administration, including the following:

- A. Liaison with social service agencies
- B. Data collection
- C. Development and implementation of the Rural OPB
- D. Execution of service contracts
- E. Administrative responsibilities

FCRTA, as the claimant of TDA/LTF Article 4.5 funds for Rural CTSA operations, is the prime administrator of those funds. FCRTA provides technical assistance for OPB development and the COG monitors and evaluates FRESNO EOC performance.

Agencies and programs, which comprise the Fresno Rural CTSA, are shown on **Exhibit B.** Further detail on Rural CTSA services is provided in Sections VI and VII.

4. STATUS OF URBAN AND RURAL OPERATIONAL OBJECTIVES

Since its inception, the Fresno Urban and Rural CTSA have made significant progress in implementing several of the coordination and consolidation objectives, as follows:

A. Centralized Administration

The Fresno Urban and Rural CTSA currently administer and operate transportation services for numerous social service programs and various FCRTA transit systems.

Centralized administration of the Fresno Urban and Rural CTSA has resulted in the ability to amalgamate with other agencies to provide a broader-based and a more comprehensive view of service needs and objectives. This enhanced planning capability has resulted in a more effective utilization of available funds.

The Fresno Urban and Rural CTSA has continued to serve as a technical advisor and clearinghouse for small community-based organizations and other governmental member agencies. Staff time devoted to administration has been reduced and other cost savings have been affected as a result of increased technical expertise utilized in service planning and delivery.

For example, the Central Valley Regional Center (CVRC) requires transportation for approximately 420 consumers from home to approximately 18 work locations or training centers each day. Centralized Administration allows for CVRC staff and

home providers to communicate with a single source to coordinate a very complex operation each day.

The Fresno Madera Area Agency on Aging (FMAAA) uses the CTSA to coordinate the transportation of senior citizens each day to congregate meal sites to participate in fellowship and nutritious meals in the Urban and Rural areas. The CTSA coordinates the daily rides and makes individual and route adjustments as necessary.

Agencies and programs, which comprise the Fresno Rural CTSA, are shown on **Exhibit B**. Further detail on both the Urban and Rural CTSA services is provided in Sections VI and VII.

B. Consolidation of Funding

Consolidating funding under the CTSA allows for economics of scale when purchasing capital equipment and leveraging funds for the operations. The Fresno Urban and Rural CTSA anticipate various operating revenues from social service agencies in FY 2018/2019. These revenues, along with donations from seniors participating in the congregate meal program, contribute to the minimum required fare box match requirements of 55%. In 2017/2018 combined Urban and Rural farebox exceeded the required minimum match of 55% to the level of 72% in the. In 2018/2019 the fare box match is planned at 72% or above for the combined urban and rural areas. These match projected percentages include all non TDA funds as match.

Consolidation of funds increases leverage in purchasing vehicles. As necessary, the Fresno Urban and Rural CTSA applies for Federal Transportation Administration (FTA) Section 5310 Capital Grants to purchase new vehicles and other equipment, such as two way radios, wheelchair lifts and computer equipment/software, in an effort to keep the fleet current. Keeping the fleet up to date is important for the reliability of vehicle service to our customers; it also assists in maintaining a more constant vehicle maintenance expense and cost of maintenance per vehicle. Currently those FTA Grants are utilizing toll credits for the local match. Fresno EOC did use TDA funds for any local match required for vehicle costs exceeding the maximum allowable per vehicle cost set by the FTA.

The CTSA applied for six (6) FTA 5310 vehicles in the 2017/2018 grant cycle and was awarded all six. The CTSA is currently awaiting delivery of 6 awarded vehicles from the 2017/2018 cycle. These six were awarded through the new regional Fresno COG procurement method, rather than the statewide competitive grant process.

C. Centralized Dispatching

The CTSA has consolidated dispatching into one central center. The specific benefits of dispatch consolidation is the reduction of transferred calls, a better regional awareness within the County, consistency, expertise, economic and operational efficiencies and better accountability, data and customer service. This collaboration has been made possible because of cooperative effort with our CTSA co-designee the Fresno County Rural Transit Agency with their purchase of dispatching software, tablets and modems. During the 2017-18 FY the Fresno EOC also purchased a separate dispatching software with tablets to use on the none-FCRTA buses. FCRTA has published a Request for Proposals (RFP) for its services currently contracted with Fresno EOC. If the select a company other than Fresno EOC, the Centralization of dispatch services will be diminished by the number of buses dispatched from the new vendor.

Currently the CTSA utilizes a two-way radio system and the Fresno EOC & FCRTA vehicle equipped computer tablets that connect each vehicle to the central dispatch center base station. During the 2017-18 FY Fresno EOC expanded the telephone system using a new fiber optic phone line. This expanded the number of possible concurrent calls from 20 to 70. Fresno EOC also expanded the number of dispatchers employed to 11 and added two additional dispatch stations to a total of nine. Each of the nine (9) dispatcher stations is equipped with a multi-line telephone system, a computer with dual monitors. The two software systems have scheduling, data-base and mapping systems. Each Dispatch station also has two-way radio microphones with separate audio listening devices, and various protocol references and quick reference procedures. The internet service is supported by fiber optic service lines for maximum speed and capacity.

A phone system was included with the equipment that includes call-accounting features. This allows EOC to determine the call volume to each of the 9 dispatch phone lines. This is used as a tool to measure current performance and future growth.

Bilingual dispatchers are on duty and a number of bilingual personnel are available for interpreting needs in several languages. There are eleven (11) dispatchers assigned to the Fresno EOC Transportation Center. All dispatchers are supervised at the Fresno CTSA Transit Systems Nielsen Operation Center. Again, this is subject to change depending on the outcome of the pending FCRTA RFP process.

In 2015/2016 a call volume study was conducted at the Fresno Station to reflect the call volume in a typical 24-hour period. Additional studies have been performed. The results of the most recent Fresno call volume may be found in **Exhibit C**. The results showed the Fresno Center has a capacity to more than double in volume. Phone caller count software was installed in 2014 to allow this call computation reporting.

D. Centralized Maintenance

One of the major goals of the Fresno Urban and Rural CTSA is to establish and offer a preventative maintenance program that provides on-site maintenance services. To accomplish this goal, all-preventative maintenance work (defined as tune-ups, oil changes and lubes, complete brake work and other minor repairs) is performed at the CTSA maintenance service facility, located at 3110 W. Nielsen Avenue in Fresno, by trained professional certified mechanics.

This preventative repair work is required by California Highway Patrol regulations. All repairs are performed according to existing preventative maintenance schedules approved by the California Highway Patrol (CHP) for all motor carriers. All repairs are subsequently recorded and filed as approved by the California Motor Carrier Division for general record keeping and vehicle history documentation. At the insistence of FCRTA, the maintenance for the FCRTA vehicles is performed in a separate building on the same complex from the rest of the CTSA vehicles, using completely different staff.

Additionally, the Fresno EOC maintenance department (not FCRTA) is currently utilizing maintenance tracking software, which has greatly enhanced record keeping, and reporting capabilities. In August of 2017 the CTSA received a "satisfactory" rating from the California Highway Patrol (CHP) Motor Carrier Division, this is the highest rating given by the CHP. The CTSA has earned this satisfactory rating each year since inception. The FCRTA vehicles were evaluated separately and received a Satisfactory rating as well.

The CTSA continues to look to market its services to other Social Service Agencies. The ARC of Fresno & Madera was added as a customer in 2017 for vehicle maintenance service is a result of recent marketing efforts. The Fresno Urban and Rural CTSA, as part of its OPB, commenced operation of a centralized maintenance facility on March 3, 1987. The facility is in need of expansion in order to meet current alternative fuel vehicle needs. Additional shifts could be used to increase the number of vehicles serviced. This has been implemented by the Fresno EOC fleets; however, FCRTA is pursuing a new facility for their fleet instead. They are currently negotiating to build their facility in the nearby community of Selma.

Fresno EOC mechanic productivity and all vehicle repairs are entered into a vehicle maintenance software tracking program. Mechanic productivity meets labor industry standards. Due to increased maintenance volume with the ARC, FCRTA, and perspective new business Fresno EOC is embarking on a General Plan for the Nielsen Complex that includes the addition of more maintenance bays and expansion of the Food Preparation Center.

The CTSA continues to offer very competitive labor rates for maintenance services. We provide all maintenance for the transit fleet as well as a few other local social service programs such as the Local Conservation Corps, Sanctuary Youth Services

Program, Head Start site staff vehicles, and the fleet for ARC for Fresno Madera counties.

Service Schedule:

All repairs and Preventive Maintenance services are scheduled based on the Daily Driver Pre-Trip Report forms which are turned in each day after the route is completed. These forms log the daily miles traveled and note any problems that the vehicle may have on a particular day. The service intervals are based on mileage or days. (School Bus-3,000 miles/45 Days; B-Bus-5,000 miles/90 Days, whichever comes first).

Labor Rate:

The shop labor rate is set well below most regular shop labor rates due to operational efficiencies and our non-profit status. All outside agencies will receive the lowest negotiated rate possible for their fleet size.

Equipment/Parts:

The maintenance facility is equipped with tools such as scanners, brake lathes, high tonnage lifts, automated lube equipment, tire machinery and other necessary shop tools. The parts storage room is stocked with filters, alternators, specialty vehicle parts and various dealer items. Bids are taken annually to assure best possible price and service.

Mechanics:

The six mechanics, two assigned to FCRTA and four to Fresno EOC vehicle accounts, have a combined experience of over 100 years and each mechanic is ASE Certified in various categories. All are capable of working on a variety of vehicles from gasoline, CNG, and diesel fueled. Electronic vehicles are in our future and mechanic training will occur as necessary.

E. Driver Training and Safety Programs:

The Fresno Urban and Rural CTSA have developed a comprehensive program for training and orientation of all CTSA and FCRTA drivers. The program is open to the City of Fresno, Fresno Area Express (FAX), the City of Clovis, the Fresno County Rural Transportation Agency (FCRTA), as well as various other transit agencies working within the CTSA.

General Public, demand-response transit drivers are required to obtain a Special Driver Certificate through the California Highway Patrol. All drivers who seek a certificate or need to renew a certificate must complete the California Department of Education's approved Bus Driving Course. Our California State Certified Instructors are certificated through the Department of Education to teach this course.

The training for an original applicant consist of a minimum of 40 hours of total instruction, which includes but not limited to 20 hours of classroom and 20 hours of behind the wheel training.

The renewal driver must acquire 10 hours of in-service each year and when they are up for renewal, they must complete 10 hours of classroom. This course provides the applicant with the information needed to become a professional bus driver.

The minimum 20 hours of classroom instruction includes, but not limited to, knowledge of laws and regulations, defensive driving, specialized defensive driving, passenger loading and unloading and special needs for the developmental disabled. This is to ensure efficient safe transportation and proper training to pass the state-required driving test.

The study materials used are current and up-to-date DMV California Driver handbook, DMV Commercial Handbook, Passenger Transportation Safety Handbook, and other materials required for each lesson.

The CTSA conducts mandatory driver in-service meetings held five times a year. The mandatory driver in-service meetings are specialized training for the drivers. Topics covered include but not limited to defensive driving techniques, emergency procedures, passenger management, loading and unloading passengers safely, use of special equipment such as wheelchairs, w/c lifts, w/c 7-point tiedowns, and vehicle safety and ADA requirements. Drivers are informed of any new or existing laws or regulations that are added or changed.

One of the five meetings is hands-on training. This is where vehicles and events are planned and drivers get hands-on training through demonstrations. One event may include a session on vehicle breakdowns or when and how emergency red triangles are set up physically and safely.

Other events may include bus evacuation demonstrations, blind spots tips and use of mirrors, wheelchair safety inspection, wheelchair 7-point tie down system and wheelchair lift procedures.

The Safety Team consists of a Manager/Director, Agency Safety Coordinator, a Transit Supervisor and two non-management employees one of which is a mechanic. The Safety Team meets six times per year. The goal of this team is to discuss on-the-job injuries and/or vehicle accidents prevention. This team has made a positive impact on the safety record. The CTSA encourages employees to offer safety suggestions. The Safety Team reviews all suggestions and they are reviewed at the mandatory safety meetings.

The CTSA has established a nomination program, to recognize employees for safe driving. This program increases safety awareness, while decreasing the number or work related injuries by rewarding employees when no injuries or accidents occur. This proactive safe behavior creates a safe working culture. Each Transit employee

is eligible for the recognition. Employees are recognized at one of the mandatory in-service training meeting.

The CTSA has a safety video library. The library consists of training videos and is expanding to ensure up-to-date education on vital safety procedures and the critical elements of safe driving.

The CTSA offers an instructional class in American Red Cross First Aid and Cardiopulmonary Resuscitation (CPR). All CTSA supervisors are American Red Cross certified to teach First Aid and Cardiopulmonary Respiratory (CPR). All drivers attend this course and every two years renew their certificate. This course teaches drivers to identify and eliminate potentially hazardous condition in their environment, recognize emergencies and make appropriate decisions for first aid care. It teaches the knowledge and skills that individuals in the workplace need to know to give immediate care to an ill or injured person until more advance medical care arrives.

The CTSA continues to be enrolled, as required by TDA regulations, in the California Department of Motor Vehicles (DMV) Pull Notice Program. This program allows the employer to receive updated information on each driver. It is generated every 11 months. If a driver has any activity on his or her driving record, DMV will generate a pull notice to the employer.

The DMV Pull Notice Program enables the CTSA to identify drivers who may be receiving a suspension or revocation. The driver is informed about the actions and may take care of any situations before the suspension. If a suspension takes place, the employer can take measures to ensure the driver does not drive until the action is lifted.

The Fresno Urban and Rural CTSA are active in the refinement of a Caltrans Risk Management Program, developed in cooperation with the California Association for Coordinated Transportation (CalACT). The CTSA's insurance carrier continues to refine the safety program to meet social service transportation program safety training and insurance needs.

The CTSA insurance carrier offers continuing support for ideas to keep the training program on a forward track. Working together has resulted in a more comprehensive plan to reduce accidents with a safety-first attitude for all drivers and staff.

The CTSA in cooperation with co-designee FCRTA has developed a Mobility Training Program that emphasizes safety, on-board behavior, transfers and proper use of wheelchairs, walkers, and other mobility devices. This training is available on-site or at congregate sites.

F. Combined Purchasing

The CTSA conforms to the purchasing policy as established by the Fresno EOC Finance Department and is reviewed by the Internal Auditors. Annual bidding is performed in order to compare market costs and utilize the lowest cost for goods and services. This bidding includes vehicle best quality at the parts, fuel, insurance policy coverage's and all other major goods and services. All goods and services over \$3,000 are purchased with a minimum of three (3) vendor quotes. Goods and services over \$75,000 must follow a formal bid procedure. Any purchases over \$150,000 must follow formal bid purchases and be approved by the Fresno EOC Board. A separate CTSA audit is performed annually along with an Agency wide Audit.

Vehicle purchasing is planned and programmed based on vehicle life expectancies. The majority of the CTSA vehicle replacement plan is performed through the State of California administered FTA 5310 vehicle grant program. The CTSA also assists other non-profit agencies in reviewing and coordinating their FTA 5310 application grant requests. Combined purchasing allows for better value and pricing to the CTSA and its partners.

Section V PRODUCTIVITY PERFORMANCE EVALUATION

- 1. PRODUCTIVITY EVALUATION 2016/2017: EVALUATION RECOMMENDATION AND PROGRESS
 - A. Comply with the Triennial Performance Audit Recommendations for FY 2012/13, 13/14 and 14/15.

Fresno EOC has reviewed and concurs with the Triennial Performance Audit Recommendations for 2012-2015. Please see Section 2 below for Triennial Performance detail.

B. Pursue contracting of service and continue to consider the potential for and encourage private sector participation in the public transportation planning/service delivery process, and investigate other potential funding sources.

The CTSA remains committed to contracting with the sector of the population that meets its mission. The CTSA provides drivers and back-up vehicles as necessary and continues to seek other potential funding sources.

The CTSA continues to encourage and make aware the services available to other transportation agencies that meet the CTSA mission. The CTSA has entered into an agreement with United Cerebral Palsy (UCP) which enables UCP to utilize a CTSA vehicle while they are having their vehicles maintained.

Continue to coordinate with other general public paratransit service providers to jointly provide the State-required 40 hours of specified training and behind-thewheel instruction.

The CTSA continues to train drivers to meet state and federal regulations. The CTSA employs three (3) full time certified Behind the Wheel and three (3) Classroom Instructors. Also, the CTSA staff continues to provide CPR/First Aid, and safety training to other agencies. The CTSA continues to seek opportunities with other social service agencies to offer driver-training programs.

Fresno EOC, acting as the CTSA for Fresno County, encourages and assists many local agencies with a coordinated plan for Driver Training and acquisition of accessible vehicles via the Federal Transit Administration (FTA) 5310 grant vehicle program. The CTSA also encourages these agencies to attend the Driver Training meetings scheduled five (5) times per year. These meetings cover variety of topics including Sensitivity Training for elderly and disable clients, Defensive Driving, Emergency and Evacuations procedures, and Safety Equipment-Fire Extinguishers/Flares/First Aid Kits and loading and unloading of passengers. Behind-the-Wheel Training is available as necessary.

Annually, CTSA participates in the California Association of School Training Officials (CASTO) and the Yosemite Community Education seminar.

C. Address responsibilities under the Americans with Disabilities Act of 1990.

The American Disability Act (ADA) of 1990 supports services that accommodate the objectives of ADA. Fresno EOC continues to attend ADA sponsored workshops and seminars to remain effective/current in ADA related issues. Following the Federal Transit Administration (FTA) Section 5310, Fresno EOC continues to provide wheelchair equipped/accessible school buses and vehicles.

The CTSA has in its fleet ADA accessible Buses with full wheel-chair tracking and flip-seat systems. Not only does this allow the maximum amount of disabled passengers possible, but it also allows configuration to meet other passenger needs. A complete listing of all CTSA vehicles is shown in **Exhibit A**.

D. Address responsibilities under the Clean Air Act Amendments of 1990, the San Joaquin Valley Unified Air Pollution Control District Air Quality Plan, the City of Fresno Transportation Management Plan, and the Fresno Council of Governments Transportation Control Measures Plan, and the Congestion Management System (CMS).

The CTSA continuously reviews the progress and recommendations from the Air District and the COFCG regarding the feasibility of implementing transportation control measures applicable to public/social service transportation.

Fresno EOC is currently participating with the following partnerships on specific clean air projects:

- FCRTA CNG and Electric Bus Purchases: Under the contract with FCRTA EOC operates and maintains 27 CNG buses with 8 scheduled to be added this year. We also operate 4 Electric Buses. The number of electric buses is scheduled to increase this year with the additional electric vehicle grants awarded in 2016. There are 13 Solar Electric vehicle chargers installed throughout the Fresno County service area. We have 6 level 2 chargers at our bus operations and maintenance facility in Fresno.
- Green Commuter Electric Van for Cantua Creek: This project is funded to
 purchase and operate an electric vehicle to provide vanpool-type service for
 residents of Cantua Creek and surrounding communities. This service will
 help eliminate gaps in the current public transit system and connect the
 residents to other services currently available.
- 2017 ARB and CEC grant opportunities: FEOC Transit Systems has been approached by several groups working on new grant opportunities to provide additional gap service in various small communities within Fresno County, such as San Joaquin, Mendota, Orange Cove and Parlier. These grants will include the purchase or lease of electric vehicles, if awarded.

Fresno EOC continues to study the positive aspects and the inherent nature of CNG restraints on vehicle range, fuel tank modification costs, fuel accessibility, longer refueling time, maintenance costs, and the effects of the valley heat on CNG fuel tank capacity. The current vehicle listing indicating: Make, Model, Year, Fuel Type and expected useful life is shown in **Exhibit A**.

E. Continue to perform community outreach and marketing activities in an effort to increase ridership and improve public awareness and perception of public transit.

The CTSA continues to consolidate and coordinate services by its outreach and marketing efforts. The CTSA works with Fresno County Case Workers to increase ridership on the CalWORKS systems to assure efficiency and productivity. The CTSA participates in community service events to advertise and market services. In cooperation with CTSA co-designee FCRTA, Mobility Training has been conducted in rural Fresno County.

G. Work with the Social Service Transportation Administration Council (SSTAC) on implementation of the COG Fresno County Coordination Human Services Transportation Plan (SAFETEA-LU)

The CTSA participated in the development and implementation of the Fresno COG Coordinated Human Services Transportation Plan. The Fresno COG, as the designated Metropolitan Planning Organization (MPO), is responsible for transportation planning in Fresno County. This includes development and adoption of planning, and transportation policy direction. The COG was the lead agency for

the development of the SAFETEA-LU Plan. This plan provides a strategy for meeting local needs which prioritizes transportation service for funding and implementation, with an emphasis on the transportation need of individuals with disabilities, older-adults and low income people.

As a member of the SSTAC the Fresno EOC was very involved in the development and implementation of the Plan. The Plan was adopted on June 24, 2008. Fresno EOC also participated in the COG Mobility Group process and study by assisting in developing and prioritizing key strategies to addressing existing transportation needs and mobility gaps.

See Section XI for further details on the plan.

TRIENNIAL PERFORMANCE AUDIT

Michael Baker International completed a Triennial Performance Audit for FY 2012/2013, 2013/2014 and 2014/2015.

Michael Baker International was awarded the contract by Fresno COG to conduct the Triennial Performance Audit for 2012/2013, 2013/2014 and 2014/2015. The CTSA submitted the requested documents, and participated in the audit for that period. Functional areas of the CTSA along with their recommendations for improvement and suggested implementation time frames are listed below

Listed below are our responses to their recommendations:

1. Review the contract structure for Central Valley Regional Center

FEOC received an increase in the CVRC contract rate for FY 16/17. FEOC will initiate discussions with CVRC during FY 17/18 to potentially incorporate performance-based criteria, including a fuel stipend provision to protect against fuel price spikes, in particular for higher mileage of the rural CTSA trips.

2. Develop expanded performance standards for CTSA service efficiency and effectiveness.

In FY 17/18 FEOC will review alternative performance indicators beyond typical transit metrics more applicable to CTSAs. Suggested alternative measures to be considered include on-time performance, trip denials, cancellations, no-shows, complaints, passengers per TDA funding, and value for money measures. The last recommended measure included two alternative approaches; development of measures reflecting the net impact or opportunity cost of providing access to daily requirements, including healthcare services and employment, or measures for impact on individuals and healthcare delivery (e.g., consumers missing appointments or requiring more expensive medical interventions as a result of not accessing preventive care).

3. Continue efforts to attract and retain a strong driver workforce.

FEOC has, and will continue to, focus on enhancing methods to recruit and retain drivers. FEOC has entered a new agreement with the Amalgamated Transit Union (ATU) which has revised the employee wage scales consistent with changes in the minimum wage. In addition, FEOC will be encouraging employees to take advantage of free training opportunities to upgrade driver license certifications, making them eligible for higher paying job classifications within FEOC. This will accomplish multiple objectives including retention of a well-trained driver workforce, improved customer service, improved service reliability, and the ability to pursue additional transportation service contracts.

SECTION VI: THE FRESNO URBAN CTSA

1. BACKGROUND

The COG's "AB 120 Action Plan" co-designates Fresno EOC and the City of Fresno as the CTSA's with jurisdiction in the Fresno Metropolitan Area. The Fresno EOC, as lead social service agency, is responsible for coordinating and consolidating the transportation services of social service agencies. This includes development of social services transportation data, needs assessment, implementation strategy for consolidated/coordinated operations, contractual relationships, marketing and outreach and overall administration of urban social service transportation operations.

The Fresno Urban CTSA initiated services on April 1, 1983. The Fresno Urban CTSA provides coordinated/consolidation transportation services to the clients of social service agencies operating social service programs. The Fresno EOC's CTSA provides service to a myriad of agencies, which are described in greater detail below.

The OPB primarily reflects the services CTSA provides in the Fresno Urban and Rural areas for which TDA/LTF Article 4.5 funds are allocated. Some of the non-LTF Article 4.5 services provided by the CTSA, however, are described later in this section to provide a comprehensive view of the diversity of services offered by the CTSA. As a claimant of TDA/LTF Article 4.5 funds, Fresno EOC is a fiscal agent for Fresno Urban and Rural revenues.

2. DESCRIPTION OF EXISTING AND PROPOSED CTSA SERVICES IN THE FRESNO METROPOLITAN AREA (SUPPORTED BY TDA/LTF ARTICLE 4.5 FUNDS)

The agencies listed below currently and are proposed to continue to participate in the Fresno Urban CTSA in FY 2018/2019.

AGENCY

SERVICE

1. Central Valley Regional Center	Developmentally Disabled Transportation
	Vehicle Maintenance
2. Fresno County CalWORKS	Passenger Transportation
3. Fresno EOC Local Conservation Corps	Vehicle Maintenance
4. FMAAA Senior Transportation	Elderly Transportation
	Vehicle Maintenance
5. Fresno EOC Food Service	Senior Meals/Summer Lunch
	Congregate Meal Delivery
	Vehicle Maintenance
6. Fresno EOC Head Start	Student Transportation
	Congregate Meal Delivery
	Vehicle Maintenance
7. Other Meal Delivery	Meal Delivery
8. Nikkei	Senior Center
	Vehicle Maintenance/Training
9. Fresno EOC Sanctuary	Vehicle Maintenance/Training
Fresno EOC Soul School	Vehicle Maintenance
10. Senior Citizens Village	Elderly Transportation
11. ARC of Fresno and Madera Counties	Vehicle Maintenance
12. United Cerebral Palsy	Emergency Coordinated Back-Up
13. Special Event trips for Social Service	Vehicle Maintenance
14. Agencies and Non-Profits	General Transportation

A more detailed description of CTSA's overall services is provided below under "Timesharing and Ridesharing Services" and "Consolidated Services."

A. Fresno Urban Timesharing and Ridesharing Services

Today, more than ever, the Central Valley faces air quality, mobility and traffic congestion problems because of vehicle use. A flexible approach that allows vehicle Timesharing and Ridesharing sets up in a dynamic system that provides an opportunity for a safe, flexible, convenient and affordable service that utilizes vehicles in a most efficient way. The CTSA, because of its designation, has the ability and the obligation to advance Timesharing and Ridesharing services. A description of each program is provided in addition to program activity in the following narrative.

1. Central Valley Regional Center (CVRC)

The CTSA has been providing contract services with CVRC to provide weekday round-trip passenger service from the program's developmentally disabled consumer's residence to various training and educational sites throughout Fresno County.

2. Fresno County CalWORKS

Provides ridesharing for clients during non-traditional hours 6:00 p.m. to 7:00 a.m. seven days per week. Clients are transported to job training or day care facilities for their children.

3. FMAAA Senior Transportation Program

This program provides passenger transportation for senior citizens to locations throughout the City of Fresno. Services are provided each weekday.

4. Food Services Senior Congregate Meal Program

The Congregate Program provides meal delivery service to various metropolitan area sites for the senior citizens of Fresno. Hot meals are delivered to specified sites each weekday.

5. Head Start Program - Student Transportation and Meal Delivery

This program provides meal delivery for students to designated sites throughout Fresno each weekday. Services are provided to seventeen urban Head Start sites during the school year. The service operates approximately 154 days annually during the school year.

6. Other Meal Delivery

Fresno EOC has agreement to deliver meals both congregate, homebound, and sack lunches to various non-profit and social service agencies throughout Fresno County.

7. Senior Citizens Village

The CTSA initiated service on April 8, 1994 under contract with the Senior Citizens Village located on South Chestnut Avenue. The CTSA provides demand-response transportation services for Senior Citizen Village residents eight hours Friday's using one fifteen passenger van.

8. Special Trips for Social Service Agencies and Non-Profits

The CTSA provides special transportation services for non-profit groups, such as the Police Activities League, Fresno Farm Bureau, Head Start, Hinton Center, Fresno County Dept. of Education, City of Fresno etc., upon availability of vehicles and driving personnel. Demand for these trips has increased exponentially in the past two years, especially during the Summer months.

B. Fresno Urban Consolidated Services

The Fresno Urban CTSA provides consolidated transportation and maintenance services to a variety of social service programs as described below.

1. Fresno EOC Local Conservation Corps

The Urban CTSA provides vehicle maintenance for this program, which provides conservation training at designated sites. The CTSA also provides Defensive Driver Training for their employees.

2. Nikkei Program

The Urban CTSA provides vehicle maintenance and back up services to this program. The Nikkei Program provides passenger transportation service for Asian American seniors throughout Fresno. The Fresno Urban CTSA provides this service under subcontract with Nikkei. This service operates approximately 7.5 hours a day. The Urban CTSA provides back-up services.

3. Fresno EOC Sanctuary

The Urban CTSA provides vehicle maintenance for the Sanctuary vehicle. Transportation services are provided to clients of this program, which is designed to provide a safe environment for at-risk youth. Bus Token subsidy is also provided for these low-income and disadvantaged students.

4. Soul School

The Soul Charter School has some vehicle maintenance. It also receives assistance from the EOC Transit Systems by means of bus token subsidy for its student population.

5. ARC of Fresno and Madera

The CTSA provides vehicle maintenance for entire fleet of over fifty vehicles for the ARC.

1. PROPOSED FY 2018-2019, URBAN BUDGET

The Urban CTSA FY 2018- 2019 combined capital and operating budget is projected at \$3,701,100. This revenue includes TDA 4.5 funds at an estimated \$1,023,796. Social

Service funds of \$2,677,304 and FTA proposed grants of \$368,621. See attached budget **Exhibit F** for further details.

SECTION VII: THE FRESNO RURAL CTSA

1. BACKGROUND

The COG's "AB120 Action Plan" co-designates Fresno EOC and the Fresno County Rural Transit Agency (FCRTA) as the CTSA's with jurisdiction in the Rural Fresno County Area. The Fresno EOC, as lead social service agency, is responsible for overall program administration including liaison with social service agencies, data collection, development and implementation of the rural OPB, execution of service contracts, and related administrative tasks.

FCRTA, as the claimant of TDA/LTF Article 4.5 funds for Rural CTSA operations, is the prime administrator of those funds. FCRTA provides technical assistance for OPB development and the COFCG monitors and evaluates Fresno EOC performance.

For many years, much has been achieved with continued progress made to improve coordination and consolidation of social service transportation within Fresno County, In June 1988, an inventory of public and private social service agencies in Fresno County was completed by a consultant retained by the COFCG and is contained in two documents entitled "Updated Rural AB120 Action Plan – 1988" and "Final Fresno County Coordinated Public Transit-Human Services Transportation Plan dated February 2015.

2. DECRIPTION OF EXISTING AND PROPOSED CTSA SERVICES IN RURAL FRESNO COUNTY AREA (SUPPORTED BY TDA/LTF ARTICLE 4.5 FUNDS)

The agencies listed below currently and are proposed to continue to participate in the Fresno Rural CTSA in FY 2015-2016.

	AGENCY	SERVICE
1.	Central Valley Regional Center	Disabled Passenger Transportation
2.	Fresno EOC Head Start	Student Transportation Vehicle Maintenance Congregate Meal Delivery
3.	Fresno EOC Food Services Senior Meal	Congregate Meal Delivery Delivery Service Vehicle Maintenance
4.	Special Trips for Social Service	General Public Transportation

5. Agencies and Non-Profits

Vehicle Maintenance

6. Fresno EOC Food Services

Senior Congregate Meal Program

The Congregate Program provides meal delivery service to various rural area sites for the senior citizens of Fresno County. Hot meals are delivered to specified sites each weekday. Frozen meal deliveries to senior homes began via an agreement with the FMAAA in the summer of 2013.

A. Fresno Rural Timesharing and Ridership Services

Today, more than ever the Central Valley faces air quality, mobility and traffic congestion problems because of vehicle use. A flexible approach that allows vehicle Timesharing and Ridesharing set up in a dynamic system that provide an opportunity for a safe, flexible, convenient and affordable service that utilizes vehicles in a most efficient way. The CTSA, because of it designation, has the ability and the obligation to advance Timesharing and Ridesharing services. The social service programs and public transit for FY 2018/19 contracts listed below comprise the Rural CTSA Timesharing operations. (Refer to Exhibit B).

1. Senior Transportation Programs

Approximately three (3) hours of daily transportation service is provided for seniors living in Auberry and the surrounding areas. The remainder of the daily service is dedicated to general public rides. Del Rey Service Center operates approximately three (3) hours per day five days per week transporting seniors to the Del Rey Meal Center and Sanger region. The remainder of the eight-hour day is for general public transportation.

2. Food Services Senior Meals and Summer Lunch Program

Congregate senior meal delivery service is provided to nineteen rural communities and anticipates serving fifteen sites for Summer Lunch Programs.

3. Head Start Program - Meal Delivery

This program provides meal delivery for students to fifteen (15) designated sites throughout Fresno County each weekday. Services are provided during the school year. Meal delivery is also provided to other rural Head Start sites on a requested basis.

4. Central Valley Regional Center (CVRC)

Fresno EOC has been providing contract services with CVRC to provide weekday round-trip passenger service from the program's Developmentally Disabled consumer's residence to various training and Educational sites throughout Fresno County.

5. Special Functions

Transit Systems provides transportation for special functions for various non-profit agencies within Fresno County such as miscellaneous Head Start field trips, and the

summer job training seminars for the Workforce Development Board, and the Fresno County Farm Bureau.

B. Fresno Rural Consolidated Services

The Rural CTSA augments senior travel on the followings routes:

1. Auberry Transit

FCRTA contracts with Fresno EOC to provide service as Auberry Transit. Service was provided by an ADA-accessible, alternatively fueled van. A recent change of vehicles was to a different bus, which is fueled by unleaded gas. The Fresno EOC operates these systems as a general public and senior transportation route.

2. Del Rey Transit

The Rural CTSA began operations of the Del Rey community service in September 1984. The service provides intra-community service and inter-city community service to Sanger on a demand-response basis each weekday. The service is primarily oriented to serve senior citizens.

3. Firebaugh Transit

The FCRTA contracted with Fresno EOC/CTSA to provide lift-equipped, intra-city public transit services. Intra-city service hours increased one hour to match activities and programs at the Senior Center.

4. Fowler Transit

The FCRTA contracted with Fresno EOC/CTSA to provide lift-equipped, intra-city public transit services. Intra-city service hours increased one hour to match activities and programs at the Senior Center

5. Huron Transit

The Huron transit is provided under contract with Fresno EOC/CTSA. Lift-equipped services are available (5 days a week Monday – Friday).

6. Kingsburg Transit

The FCRTA contracted with Fresno EOC/CTSA to provide lift-equipped, intra-city public transit services. Intra-city service hours increased one hour to match activities and programs at the Senior Center.

7. Mendota Transit

Mendota Transit provides demand-responsive, lift-equipped in-city services in its Sphere of Influence. Mendota Transit is operated by the Fresno EOC/CTSA in cooperation with FCRTA.

8. Orange Cove Transit

Orange Cove Transit has operated a lift-equipped van within in Sphere of Influence on weekdays on a demand-response basis. Orange Cove Transit is operated by the Fresno EOC/CTSA in cooperation with FCRTA.

9. Parlier Transit

Parlier Transit operates lift equipped, demand-response service within its Sphere of Influence 5 days per week Monday thru Friday. Parlier Transit is operated by the Fresno EOC/CTSA in cooperation with FCRTA.

10. Selma Transit

The FCRTA contracted with Fresno EOC/CTSA to provide lift-equipped, intra-city public transit services. Intra-city service hours increased one hour to match activities and programs at the Senior Center

11. Sanger Transit

Sanger Transit operates 3 on-demand routes and one fixed route with a part-time route to cover the staggered lunch periods of each of these routes. Sanger Transit is operated by the Fresno EOC/CTSA in cooperation with FCRTA.

3. PROPOSED FY 2018-2019 BUDGET

The total FY 2018-2019 Rural CTSA capital and operating budget is estimated at \$2,106,474. This includes operating revenue projected at \$1,581,200 in Social Service funding and \$525,274, in TDA 4.5 funds. See **Exhibit H** for details. This is subject to change depending on the results of the RFP process currently in process.

SECTION VIII: FCRTA-General Public Transit Services (FCRTA Contracts)

Listed below are the FCRTA – General Public Transit Service that FRESNO EOC currently provides drivers and dispatch services for. This contract is currently in a competitive procurement process.

1. Auberry Inter-City

Driver circulates to pick up passengers with prior reservations. The driver transports to Fresno-Clovis Metro Area. The driver resumes picking up passengers in Fresno-Clovis Metro Area between and transports passengers back home. This service operates one day per week on Tuesdays.

2. Del Rey Transit

The Rural CTSA began operations of the Del Rey community service in September 1984. The service provides intra-community service and inter-city community service to Sanger on a demand-response basis each weekday. The service is primarily oriented to serve senior citizens.

3. Firebaugh Transit

The FCRTA contracted with FRESNO EOC/CTSA to provide lift-equipped, intra-city public transit services. Intra-city service hours increased one hour to match activities and programs at the Senior Center. A second vehicle is planned for the inter-city trips between Firebaugh and Mendota in 2011.

4. Fowler Transit

Fowler Transit began operations in July 2006, as a 5 day per week service, provides demand-responsive, lift-equipped in-city service in its sphere of influence. Fowler Transit is operated by the FRESNO EOC/CTSA in cooperation with FCRTA.

5. Huron In-City

Huron In-City Transit is comprised of two lift-equipped vehicles. Service is available 5 days a week Monday – Friday.

6. Huron Inter-City Transit

Inter-City, lift-equipped service to Fresno is available via Coalinga Transit six days per week. Ridership is generally high due to day care, senior, disabled and general public activity.

7. Kingsburg Transit

Kingsburg Transit provides weekly intra-city service with two lift-equipped vehicles.

8. Mendota Transit

Mendota Transit provides demand-responsive, lift-equipped in-city service in its Sphere of Influence. Mendota Transit is operated by the FRESNO EOC/CTSA in cooperation with FCRTA.

9. Orange Cove In-City

Orange Cove Transit has operated a lift-equipped van within Sphere of Influence each weekday on a demand-response basis. Orange Cove Transit is operated by the FRESNO EOC/CTSA in cooperation with FCRTA.

10. Orange Cove Inter-City Transit

Inter-city, lift-accessible fixed-route service is also offered twice daily, linking Orange Cove to Fresno via Reedley, Parlier and Sanger to Fresno. This service provides transportation 5 days per week.

11. Parlier Transit

Parlier Transit operates lift equipped, demand-response service within its Sphere of Influence 5 five days per week Monday thru Friday. Parlier Transit is operated by the FRESNO EOC/CTSA in cooperation with FCRTA.

12. Sanger Transit

FCRTA consolidated the public transit service in Sanger to the CTSA operation umbrella in the summer of 2013. Its service consists of 3.75 demand response routes operating 5 days a week and a single vehicle operating on Saturdays.

13. San Joaquin Transit

San Joaquin Transit has consolidated with Westside Transit to provide lift-equipped demand-responsive service in its Sphere of Influence and the unincorporated communities of Cantua Creek, El Porvenir, Halfway, Three Rocks and Tranquility weekdays.

14. Selma Transit

Intra-City and Inter-City Operations:

Selma Transit operates 3.5 lift-equipped vehicles on a demand-response basis each weekday. This is to be expanded to 4 full-time routes in May of 2015. Saturday service also is available through a Fresno EOC/FCRTA contract. Limited "on-call" service to the Selma Airport is available on request. City dispatch personnel have controlled ridership demand through trip grouping a coordination of vehicles.

15. Southeast Corridor Service

An inter-city service responsibility for the patrons desiring elderly and disabled service from Kingsburg, Selma and Fowler to Fresno is provided through a contractual service agreement between the FCRTA and the Rural CTSA. A lift-equipped vehicle is provided by the FCRTA.

16. Westside Corridor

An inter-city service responsibility for the patrons desiring elderly and disabled service from Firebaugh, Mendota, Kerman, and San Joaquin Transit to Fresno is provided through a contractual service agreement between FCRTA and the Rural CTSA. A lift-equipped vehicle is provided by the FCRTA.

17. Firebaugh/Mendota Shuttle

An intercity service was created by the FCRTA due to increased demand of Mendota residents desiring transportation to Firebaugh and vice-versa. The Firebaugh/Mendota shuttle service operates Monday-Friday for this purpose.

18. SPECIAL FCRTA Rural Area Trips

The FCRTA has implemented the use of a mini-van service for general public riders living in Fresno County and outside of existing rural township boundaries. This service is on a reservation basis.

19. Sanger/Reedley Shuttle Service

This service was implemented due to high ridership demand for students needing to have public transportation to and from the Sanger area and the Reedley Community College campus. It operates 5 days a week during the Reedley Community College school year.

20. West Hills College and Southeast Reedley College Service

These two routes were implemented in January 2016 as a demonstration project by FCRTA. College students are transported from the communities in both Westside and Southeast Fresno county areas and taken to either Reedley College or the Firebaugh satellite campus of West Hills College. This service is a fixed stop bus service. The service to the Firebaugh satellite campus has been discontinued.

SECTION IX:

FY 2018-2019 URBAN AND RURAL CTSA SERVICE IMPROVEMENT PROGRAM

1. SERVICE IMPROVEMENT PROGRAM OBJECTIVES

The following reflects program development objectives to be used as guidelines in the implementation of Fresno Urban and Rural FY 2018-2019 OPB.

A. General Administration

- 1. Utilize to the maximum extent possible LTF funds to help subsidize qualified social service agencies with their transportation needs.
- 2. Continue to seek more efficient and cost- effective measures as a means of maximizing resources in an effort to meet the transportation need of social service agencies.
- 3. Seek additional transportation contracts, to the extent possible, that do not require additional TDA/LTF Article 4.5 funding in an effort to lower overhead and stretch the LTF funds.
- 4. Consolidate transportation service where feasible.
- 5. Encourage and support supervisory staff to obtain higher training certificates.
- 6. Continue to explore funding to purchase routing/scheduling software.
- 7. Continue to foster cooperative working relationships between the Fresno Urban and Rural CTSA co-designates in an effort to assure effective coordination between

public transit and social service transportation providers focusing on the following areas:

- a. Seek additional areas for coordination/consolidation of transportation routes and subsystem to eliminate duplication and assure a seamless and effective system.
- b. Compatibility of administrative system, such as management information system (MIS) and accounting system in order to eliminate duplicated efforts and assures smooth transition to coordinate services where public transit operators provide social services.
- c. Shared cost-saving measures, such as coordinated management, purchasing of fuel, maintenance and supplies and insurance, coordinate driver training programs and coordinated central dispatching.
- 8. Continue to be active in the Social Service Transportation Advisory Committee (SSTAC) and Transportation Technical Committee (TTC).

B. Personnel Management and Training

- 1. Examine staffing requirements necessary to manage growth and encourage Supervisor staff to obtain higher training certificates.
- 2. Review personnel management practices and provide training to program supervisors on personnel management, performance evaluation and disciplinary practices.
- 3. Continued compliance with Department of Transportation Drug and Alcohol Testing Program.
- 4. Provide maximum training opportunities for staff development.
- 5. Continued compliance with Assembly Bill 1611, mandating fingerprinting for all drivers of developmentally disabled persons.
- 6. Hold five (5) mandatory in-service/training sessions for all drivers.

C. Operations

- 1. Continue to ensure optimal scheduling of dispatchers and drivers.
- 2. Monitor fare box collection procedures and ensure that strict procedures are adhered.

- 3. Continue to require drivers to provide complete and accurate driver logs on a daily basis to facilitate input into the management information system and ensure its effectiveness. Develop procedures to insure timely input analysis and feedback to supervisors, drivers, and funding sources to enhance accountability.
- 4. Evaluate accident-reporting procedures to ensure timeliness and accuracy. Post-accident evaluation rates as 'at fault', 'not at fault', 'preventable' and 'not preventable' as per TDA Performance Evaluation Guidelines.
- 5. Assure all pre-trip inspections are submitted in a timely manner.

D. Service Planning/Program Development

- 1. Working through the Fresno Urban and Rural CTSA's seek to establish service needs and set priorities for service provision.
- Work to ensure program continuity and accumulate sufficient operations data to evaluate service.
- 3. Work with participating social service agencies and FCRTA to continue to record complaint-handling and incident procedures.
- 4. Work with all interested qualified social service agencies to explore the potential of consolidating their existing routes with public transit and Fresno Urban and Rural CTSA services.
- Based on evaluation efforts, prepare and submit an updated OPB and associated TDA/LTF Article 4.5 claims.

F. Maintenance

- 1. Continue to bid out high volume, expensive parts to the local vendors. Assure that we are utilizing our warranty repairs through the vehicle dealers, and continue seeking the best quality and for cost sublet repair stations.
- Document vehicle down time due to inspections or repair and the frequency and cause of mechanical failures.
- Evaluate mechanics schedules and adjust operating hours to more efficiently provide preventative maintenance and minimize out-of-service vehicles.
- 4. Seek resources to improve the maintenance facility capacity and personnel performance.

- 5. Maintain an updated "Fleet Plan" consistent with proposed service programs and to serve as a key basis for determining short-range and long-range vehicle replacement and expansion requirements.
- 6. Develop a graph to show maintenance cost per vehicle.

F. Marketing

- Continue to expand marketing program efforts through regular outreach with social services agencies throughout Fresno County. Utilize the Fresno EOC Transit Systems CTSA operation brochure at workshop and conference events.
- 2. Keep informed of air quality and congestion management requirements and assesses the potential of Fresno EOC's transit services to serve as a critically needed mitigation measure.

G. Funding

1. Seek to maximize operating and capital revenue through all potential federal, state and local funding sources.

SECTION X. Awards and Accolades

Since 2007 the California Association for Coordinated Transportation (CalACT) has given out annual awards at its spring conferences. CalACT is a statewide, non-profit organization that has represented the interests of small, rural, and specialized transportation providers since 1984. The membership is comprised of individuals and agencies from diverse facets of transportation, including operators of small and large systems, planning and government agencies, social service agencies, suppliers and consultants. CalACT has over 300 members and is governed by a member-elected Board of Directors who volunteers their time and expertise and the Association is managed by a professional staff according to adopted by laws and an adopted business plan.

In 2007, CalACT commenced a state wide annual awards program for eight categories presented at the Spring Conference.

In 2007 the Fresno EOC/CTSA received an award for Outstanding Paratransit Program which honors a Paratransit program that has demonstrated achievement in efficiency, effectiveness and customer service. The measures are based on safety, operations, customer service, financial management, community relations and administration.

In 2009 the Fresno EOC/CTSA was recognized for twenty-five years of continuing CalACT membership in good standings. Fresno EOC/CTSA was a founding member of the association and attends and participates in conference regularly.

In 2011 the Fresno EOC/CTSA was awarded the Outstanding Rural Program Award which honors a rural transportation program that has demonstrated achievement in efficiency, effectiveness and customer service. The Fresno EOC/CTSA contracts with the Fresno County Rural Transit Agency (FCRTA) to provide drivers and dispatch service for their Agency and works closely with them to coordinate social service transportation.

Outstanding Achievement Awards are given to Fresno EOC drivers during the year for those drivers that maintain an excellent safety record and for drivers that go above and beyond the call of duty. In 2013 eight (8) drivers were recognized for Outstanding Achievement Awards.

In 2014, at its CalACT conference the CTSA received a Distinguished Membership Award for 30 years of continuous membership.

In its 2014 annual employee recognition luncheon, the Fresno EOC Board of Directors recognized a Fresno EOC/CTSA Driver, for above and beyond the call of duty in controlling a medical situation while on route.

In 2015, the United States Department of Agriculture, through the California State Department of Education awarded its annual "Sunshine "award to Fresno EOC/CTSA for exemplary performance in sponsoring over 75 Summer Food Service programs to needy children. Production workers and drivers were congratulated in this significant accomplishment.

In 2016 the Fresno EOC Transit placed 4th in the Statewide vehicle skills competition at the Clovis Roadeo event.

SECTION XI

Fresno County Coordinated Human Resource Transportation Plan

The Fresno County Economic Opportunities Commission (Fresno EOC) played a significant role in developing the Fresno County Coordinated Human Resource Transportation Plan that was adopted on January 24, 2008. A Final updated version was approved in February 2015.

The Fresno Council of Governments (COG), as the designated Metropolitan Planning Organization (MPO) is responsible for transportation planning in Fresno County. This includes development and adoption of planning policies and documents review and coordination of transportation planning and policy direction. The COG is the lead agency for the development of a Coordinated Human Service Transportation Plan (CHSTP) under the direction of the Safe, Accountable, Flexible, and Efficient Transportation Equity Act: A legacy for Users (SAFETEA-LU). This coordinated public transit humane-service transportation plan provides a strategy for meeting local transportation needs. This plan prioritizes transportation services for funding and implementation, with an emphasis on the transportation needs of individual with disabilities, older-adults and people with low-income.

In 1980, California passed the Social Service Transportation Improvement Act, which established the Consolidated Transportation Service Agency (CTSA). Along with this, the Fresno Council of Governments developed the AB120 Action Plan. This plan made it possible to maintain their existing levels of Transit Planning Commitments for social service agencies in Fresno County, while setting aside up to 5% of the annual TDA funds to further coordinate and expand transit services to these agencies. The Fresno CTSA, operated by Fresno EOC, was established in 1983. The CTSA, operating as one of the very successful CTSA's in California, was the foundation of the CHSTP. The plan includes sections on demographics of Fresno County, Existing Coordination, current service providers and costs associated with transportation. Included in the plan are detailed sections on rider needs and gaps, land-use issues, funding shortfalls, and duplication of services.

Barriers to coordination are listed and possible solutions indicated. Short range strategies and priorities were developed including (1) Finding a ride online, (2) Travel Training, (3) Increase the availability of qualified transit drivers, (4) develop a volunteer driver program, (5) addressing the issues of older-adult population (6) a national 511 Information systems for traveling (7) improved coordination by expanding participation in the CTSA, (8) shared used of vehicles, (9) reduction of operating costs, (10) the creation of transit fueling amenities, (11) increase public awareness through marketing, (12) making connection easily, (13) increase revenue resources, (14) transportation for those that can no longer drive, (15) creation of "transit-ready" environment and (16) resolving inter-jurisdictional transportation.

The CTSA is resolved to work with the COG to address these priorities. Mobility strategies begin with and understanding and commitments among local community leaders, elected officials and transportation managers that meeting the needs of older-adults and persons with special needs are critical. Increased mobility promotes independence and improves the quality of life for all citizens. The CTSA is proud to share its work with the FMAAA in providing seven vehicles to take Older Americans to congregate meal centers and transport them to medical appointments shopping/banks as necessary. The CTSA is equally proud to transport 500 CVRC consumers each day to jobs and training centers for income and socialization. Coordination and consolidation continues to be forefront for the CTSA as the short-range priorities are addressed.

The final Fresno County Coordinated Public Transit-Human Services Transportation Plan was approved in February 2015. It contains GAP analysis regarding several areas:

- Planning and Plan Purposes
- Transportation Resources
- Mobility Needs and Gaps in Fresno County
- Coordination Opportunities to Address Gaps, strategies of Response
- Moving forward with prioritized strategies

SECTION XII

CTSA Memorandum of Understanding (MOU)

The Fresno County Economic Opportunities Commission (Fresno EOC) entered into a memorandum of Understanding between the Fresno County Rural Transit Agency (FCRTA) and

the City of Fresno in February 1983 that sets forth and defines a formal working relationship and how the agencies will contribute to an effective coordinated process to improve social service transportation coordination. This MOU is in accordance with Chapter 1120 of the 1979 California statutes, the Fresno Council of Governments the FCRTA and the City.

The MOU affirms that a formal working relationship between the three Agencies will contribute to an effective coordinated process to improve social service transportation coordination with mutual and specific responsibilities relating to the social service needs of the elderly, the disabled and other low mobility groups.

Listed below are some of the major coordinate efforts:

Administration Coordination

The agencies shall coordinate efforts and shall provide for review of the CTSA goals, policies and work program by the policy making bodies of the agencies. The MOU recognizes that Fresno EOC will perform the day-to-day administrative task relating to the development and implementation of the CTSA Operation Program and Budget (OPB) Since its inception in 1987 the Fresno EOC, an operation of the CTSA, has continually prepared the OPB each year and its responsibilities in coordinating and consolidation social service transportation with Agencies within Fresno County. The CTSA has grown significantly since 1983. The CTSA continues to work closely with the FCRTA, the City and its governing bodies to assure goals and objectives are met.

Fresno EOC Responsibilities

Fresno EOC continues to be the lead agency responsible for administration of the overall program to improve social service coordination and consolidation. The Fresno EOC provides policy direction, develops CTSA goals and objectives and establishes administrative procedures necessary to carry out the development and implementation of the CTSA OPB. The Fresno EOC administers and executes contracts for the Rural and Urban CTSA Operations. The Fresno EOC has established a system of accounts and maintains financial records in accordance with the Uniform System of accounts and accepted accounting principles.

An independent audit of all Transit Systems is conducted each year. Fresno EOC currently has Financial Advantage software to maintain its accounting system including the CTSA Operations and Budget. Data for the CTSA and all operations are kept including ridership, revenue, operation and non-operation costs and fare ratios. In 2016/17 the CTSA has a estimated social service fare ratio of 85% for the Urban services and 79% for the Rural services. The Fresno EOC works in conjunction with the FCRTA and City to study and consider unmet needs.

The CTSA in cooperation with its agencies conduct demonstration projects and studies to assure that ridership needs are met.

The Fresno EOC works with other social service agencies in its pursuing of coordinated with consolidation transportation. One forum for this is the Social Service Transportation Advisory Council that meet regularly. This sixteen (16) member group, appointed by the, Fresno Council of Governments (COG) represents various groups of under several transit

users and provide recommendation to the COG an Unmet Transit needs. Included in these groups are dependent and transit disadvantage persons, including the elderly, disabled, and person with limited means. The COG's, SSTAC, AB120 Action Plan and the CTSA programs form the foundation for development of the coordinated public transit human services transportation program for Fresno County. The Fresno County has provided development services for the OPB that includes an estimate of revenue, operating costs, and ridership, a marketing programs and the preparation of an independent fiscal audit pursuant to PUC Code, Section 99245 and 99276. The CTSA includes social service transportation with the Urban (City of Fresno) and its Rural (FCRTA) and keeps separate records data and financial records for both.

Oversight

The FCRTA and the City of Fresno provides policy direction, contributes to developing CTSA goals and objectives through the Annual Productivity Evaluation and establishes administration procedures necessary to carry out the development and implementation the CTSA OPB.

The CTSA presents the OPB, Annual Productivity Evaluation and Triennial Performance Evaluation, all Grants and service contracts to the Fresno EOC Board of Directors. Once approved, the reports and progress are reviewed by the COG's, SSTAC, Transportation Technical Committee (TTC), and the Policy Advisory Committee (PAC) and then to the COG Policy Board for final acceptance/approval.

SECTION XIII: PERSONNEL MANAGEMENT

The CTSA Management team consists of a Transit Systems Director, Transit Systems Operations & Financial Supervisor, Two Transit Systems Maintenance Supervisors, A Dispatch Supervisor and five (5) Transit Systems Driver Supervisors.

The management team holds regularly scheduled management meetings to discuss operations, training, safety administrative issues and other items on the agenda.

The Supervisors are given annual accountability responsibilities as follows:

- Vehicle Wash Program
- Facilities Janitorial Duties
- Property Maintenance
- Dispatchers
- CalWORKS Liaison
- Monthly Ridership Report for FMAAA
- Quarterly Report for FMAAA
- Employee Annual Vacation Coordinator
- Safety Team Coordinator
- CVRC Operations Management
- First Aid/CPR Instructor Schedule

- Personnel Hiring
- ID Badges/Photo
- FCRTA Operations Management
- Special Trip Coordination
- Team 21 Coordination
- In Service Meeting Coordination
- Quarterly Report FTA Section 5310
- Head Start Route Authorization
- FCRTA Operations

Aside from these duties supervisors are given projects throughout the year. Example of current projects are: Dispatcher Ranges/Duties, yard lighting safety, senior mobility training, policy manual converted to electronic version, marketing, alternate fuel vehicles, GPS system, power point for transit system, dispatcher handbook and study Checkmate Safety System. Other projects may come up during the year. All Four supervisors and the Trainer are First Aid/CPR certified instructors. One supervisors and the Trainer are certified by the California Department of Education as Bus Driver Instructors both Behind-the-Wheel and classroom. Two supervisors are certified by the United States Department of Transportation as Paratransit Instructors.

The Maintenance Supervisors are ASE Certified in many categories.

All Management personnel attend the annual agency harassment training and participate in as many other agency training such as Community Action Supervisor Training and Academy, Social Effectiveness Training, Performance Evaluation Training, Sensitivity Training, Writing Skills Training for effective communication and the like.

Four of the management personnel have completed the Paratransit/Transit Management Program either through Pepperdine University or the University of Pacific. One additional management staff is currently attending these courses.

EXHIBIT A VEHICLE ROSTER CTSA 2017/18

TRANSIT VEHICLES:

	EOC Vehicle #	VIN last five digits	3 Vehicle yr/make	Passenger Capacity amb/wc	Fuel Type	Contract Use
Passenn	er Vehicles					
1	38	96736	2010 Braun minivan	5/2	unleaded gas	CalWorks
2	39	96738	2010 Braun minivan	5/2	unleaded gas	CalWorks
3	40	96741	2010 Braun minivan	5/2	unleaded gas	CalWorks
4	42	32272	2014 Braun minivan	5/2	unleaded gas	CalWorks
	90	10961	'95 GMC	48	diesel	Head Start
5		10962	'95 GMC	48	diesel	Head Slart
6	91	_	95 GMC	48	diesel	Head Start
7	92	10963		48	diesel	Head Start
8	93	10964	'95 GMC		diesel	Head Start
9	94	10965	'95 GMC	48		
10	95	10960	'95 GMC	48	diesel	Head Start
11	96	10449	'96 GMC	48	diesel	Head Start
12	99	32496	99 GMC	48	diesel	Head Start
13	100	32497	99 GMC	48	diesel	Head Start
14	101	32498	99 GMC	48	diesel	Head Start
15	102	32499	99 GMC	48	diesel	Head Start
16	103	45725	2002 Ford	10/2w-c	diesel	Head Start
17	104	66461	2003 Thomas	48	diesel	Head Start
18	105	66462	2003 Thomas	48	diesel	Head Start
19	106	66463	2003 Thomas	48	diesel	Head Start
20	107	66464	2003 Thomas	48	diesel	Head Start
21	108	66465	2003 Thomas	48	diesel	Head Start
22	109	66466	2003 Thomas	48	diesel	Head Start
23	110	66467	2003 Thomas	48	diesel	Head Start
	120	15034	2004 Thomas	60/34/2w-c	diesel	Head Start
24	121	15032	2004 Thomas	60/34/2w-c	diesel	Head Start
25		15032	2004 Thomas	60/34/2w-c	diesel	Head Start
26	122			60/34/2w-c	diesel	Head Start
27	123	34404	2005 Blue Bird		diesel	Head Start
28	124	79641	2009 Thomas	60/34/2w-c	diesel	Head Start
29	128	17879	2011 inil.	60/34/2w-c		Head Start
30	129	17880	2011 Intl.	60/34/2w-c	diesel	
31	130	17881	2011 Intl	60/34/2w-c	diesel	Head Start
32	131	94706	2012 Intl.	60/34/2w-c	diesel	Head Start
33	478	23989	2006 E450	5/14	unleaded gas	CVRC / Misc. E
34	479	23991	2006 E450	5/14	unleaded gas	CVRC / Misc. E
35	481	23993	2006 E450	5/14	unleaded gas	CVRC / Misc. E
36	482	23994	2006 E450	5/14	unleaded gas	CVRC / Misc. E
37	484	29906	2006 E450	5/14	unleaded gas	CVRC / Misc E
38	485	18795	2007 E450	5/14	unleaded gas	CVRC / Misc. E
39	486	18819	2007 E450	5/14	unleaded gas	CVRC / Misc. E
40	487	18816	2007 E450	5/14	unleaded gas	CVRC / Misc. E
41	488	18804	2007 E450	5/14	unleaded gas	CVRC / Misc. E
42	489	18811	2007 E450	5/14	unleaded gas	CVRC / Misc. E
43	490	18815	2007 E450	5/14	unleaded gas	CVRC / Misc. E
44	491	18820	2007 E450	5/14	unleaded gas	CVRC / Misc. E
45	492	43845	2008 E450	5/14	unleaded gas	CVRC / Misc. E
	493	81012	2008 E450	5/14	unleaded gas	CVRC / Misc. E
46	494	74510	2008 E450	5/14	unleaded gas	CVRC / Misc. E
47		59754	2008 E450	5/14	unleaded gas	CVRC / Misc. E
48	495			5/14	unleaded gas	CVRC / Misc. E
49	496	78034	2008 E450	5/14	unleaded gas	CVRC / Misc. E
50	497	74512	2008 E450		unleaded gas	CVRC / Misc. E
51	498	74511	2008 E450	5/14	unleaded gas	CVRC / Misc. E
52	499	59755	2008 E450	5/14		
a3	500	78033	2008 E450	5/14	unleaded gas	CVRC / Misc. E
54	501	1415	2010 E450	5/14	unleaded gas	CVRC / Misc. E
55	502	1416	2010 E450	5/14	unleaded gas	CVRC / Misc. E
56	503	3754	2010 E450	5/14	unleaded gas	CVRC / Misc E
57	504	3755	2010 E450	5/14	unleaded gas	CVRC / Misc. E
58	505	3758	2010 E450	5/14	unleaded gas	CVRC / Misc. E
59	506	12409	2011	5/14	unleaded gas	CVRC / Misc. E
60	507	12411	2011	5/14	unleaded gas	CVRC / Misc. E
61	508	7276	2011	5/14	unleaded gas	CVRC / Misc. E
62	509	7275	2011	5/14	unleaded gas	CVRC / Misc. E
	510	7277	2011	5/14	unleaded gas	CVRC / Misc E
63			2011	5/14	unleaded gas	CVRC / Misc E
64	511	7278		5/14	unleaded gas	CVRC / Misc. E
65	512	7279	2011		unleaded gas	CVRC / Misc. E
66	514	12410	2011	5/14	unleaded gas	CVRC / Misc. E

EXHIBIT A VEHICLE ROSTER CTSA 2017/18

Shipping.

		2	3	4	5	
	EOC Vehicle #	VIN last five digits	Vehicle yr/make	Passenger Capacity amb/wc	Fuel Type	Contract Use
68	516	51034	2013	6/14	unleaded gas	CVRC / Misc. B/F
69	517	51037	2013	6/14	unleaded gas	CVRC / Misc. B/F
70	518	56969°	2013	6/14	unleaded gas	CVRC / Misc. B/F
71	519	56970	2013	6/14	unleaded gas	CVRC / Misc. B/F
72	520	56972	2013	6/14	unleaded gas	CVRC / Misc. B/F
73	521	56975	2013	6/14	unleaded gas	CVRC / Misc. B/F
74	522	56974	2013	6/14	unleaded gas	CVRC / Misc. B/F
75	523	56977	2013	6/14	unleaded gas	CVRC / Misc, B/F
76	524	7604	2015	6/14	unleaded gas	CVRC / Misc. B/F
77	525	7594	2015	6/14	unleaded gas	CVRC / Misc. B/F
78	526	7601	2015	6/14	unleaded gas	CVRC / Misc. B/F
79	527	7596	2015	6/14	unleaded gas	CVRC / Misc. B/F
80	528	7602	2015	6/14	unleaded gas	CVRC / Misc B/F
81	529	7597	2015	6/14	unleaded gas	CVRC / Misc. B/F
82	530	7612	2015	6/14	unleaded gas	CVRC / Misc. B/F
83	531	7609	2015	6/14	unleaded gas	CVRC / Misc. B/F
84	532	17737	2015	2/20	unleaded gas	CVRC / Misc, B/F
85	533	17746	2015	2/20	unleaded gas	CVRC / Misc. B/F
86	534	19893	2015	2/20	unleaded gas	CVRC / Misc. B/F
87	5 35	50427	2016	6/14	unleaded gas	CVRC / Misc. B/F
88	536	51406	2016	6/14	unleaded gas	CVRC / Misc. B/F
89	537	51414	2016	6/14	unleaded gas	CVRC / Misc. B/F
90	538	51418	2016	6/14	unleaded gas	CVRC / Misc. B/F

90 Total Transit Psgr. Vehicles

Meal	Delivery Vel	nicles	E I		E-	
1	330	69523	02 ford	cargo-meal Delivery	unleaded gas	Sr. Meals / HS meals
2	331	22644	03 ford	cargo-meal Delivery	unleaded gas	Sr. Meals / HS meals
3	337	39374	2008 Ford	cargo-meal Delivery	unleaded gas	Sr. Meals / HS meals
4	338	39375	2008 Ford	cargo-meal Delivery	unleaded gas	Sr. Meals / HS meals
5	339	37376	2008 Ford	cargo-meal Delivery	unleaded gas	Sr. Meals / HS meals
6	340	39377	2008 Ford	cargo-meal Delivery	unleaded gas	Sr. Meals / HS meals
7	341	1807	2008 Ford	cargo-meal Delivery	unleaded gas	Sr. Meals / HS meals
8	342	1681	2008 Ford	cargo-meal Delivery	unleaded gas	Sr. Meals / HS meals
9	343	10692	2008 Ford	cargo-meal Delivery	unleaded gas	Sr. Meals / HS meals
10	344	38434	2009 Ford	cargo-meal Delivery	unleaded gas	Sr. Meals / HS meals
11	345	7289	2010 Ford	cargo-meal Delivery	unleaded gas	Sr. Meals / HS meals
12	346	7288	2010 Ford	cargo-meal Delivery	unleaded gas	Sr. Meals / HS meals
13	347	7290	2010 Ford	cargo-meal Delivery	unleaded gas	Sr. Meals / HS meals
14	349	34554	2010 Ford	cargo-meal Delivery	unleaded gas	Sr. Meals / HS meals
15	350	34555	2010 Ford	cargo-meal Delivery	unleaded gas	Sr. Meals / HS meals
16	351	34556	2010 Ford	cargo-meal Delivery	unleaded gas	Sr. Meals / HS meals
17	352	34557	2010 Ford	cargo-meal Delivery	unleaded gas	Sr. Meals / HS meals
18	353	34558	2010 Ford	cargo-meal Delivery	unleaded gas	Sr. Meals / HS meals
19	354	61583	2013 Ford	Ford Box Truck w/lift	unleaded gas	Sr. Meals / HS meals
20	355	61119	2013 Ford	Ford Freezer van	unleaded gas	Sr. Meals / HS meals
21	356	49088	2013 Ford	Ford Freezer van	unleaded gas	Sr. Meals / HS meals
22	357	61130	2013 Ford	Ford Freezer van	unleaded gas	Sr. Meals / HS meals
23	358	19700	Chevy Cargo Van	FMAAA donated	unleaded gas	Sr. Meals / HS meals
24	359	96272	2016 Ford	cargo-meal Delivery	unleaded gas	Sr. Meals / HS meals
25	360	96273	2016 Ford	cargo-meal Delivery	unleaded gas	Sr. Meals / HS meals
26	361	96274	2016 Ford	cargo-meal Delivery	unleaded gas	Sr. Meals / HS meals
27	362	96275	2016 Ford	cargo-meal Delivery	unleaded gas	Sr. Meals / HS meals
28	363	96276	2016 Ford	cargo-meal Delivery	unleaded gas	Sr. Meals / HS meals
29	364	96277	2016 Ford	cargo-meal Delivery	unleaded gas	Sr. Meals / HS meals
30	365	96278	2016 Ford	cargo-meal Delivery	unleaded gas	Sr. Meals / HS meals

30 Meal Delivery Vehicles

EXHIBIT B1 URBAN CTSA SERVICES 2018/2019

		TRANSPO	RTATION		Meal	Delivery	MAINTENANC
AGENCY	GENERAL		DISABLED	STUDENT	Congregate	Home-Bound	VEHICLES
Central Valley Regional Center			Х				X
Fresno County CalWORKS	х						Х
Fresno EOC Local Conservation Corps							Х
FMAAA Senior Transportation		Х	Х				Х
Fresno EOC Food Services Senior Mea	s (FMAAA	8. City of Fr	esno)		Х	Х	Х
Fresno EOC Head Start				Х	Х		Х
Other Meal Delivery					Х	Х	Х
Nikkei Senior Centers		X**	X**				Х
Fresno EOC Sanctuary				X*			Х
Fresno EOC Soul School							Х
Senior Citizens Village		Х					Х
Clinica Sierra Vista							Х
Special Events / Non-Profit Charter	х	Х	Х	Х			х

RURAL CTSA SERVICES '--'2018/2019

		TRAN	SPORTAT	ION	Meal	Delivery	MAINTENANCE
AGENCY					CONGRE-	HOME-	
, to alto	GENERAL	ELDERLY	DISABLED	STUDENT	GATE	BOUND	VEHICLES
Central Valley Regional Center			Х				Х
Fresno EOC FMAAA Senior Meal Deli	very				Х		х
Other Rural Meal Delivery					Х	Х	Х
Special Events-Non-Profit Charter	х	х	Х	Х			х

^{*} Provides own Driver

^{**} Urban CTSA provides back-up

EXHIBIT B2 URBAN CTSA SERVICES 2017/2018

		TRANSPOR	RTATION		Meal	Delivery	MAINTENANCE
AGENCY	GENERAL	ELDERLY	DISABLED	STUDENT	Congregate	Home-Bound	VEHICLES
Central Valley Regional Center			Х				Х
Fresno County CalWORKS	х						х
Fresno EOC Local Conservation Co	rps						х
FMAAA Senior Transportation		Х	Х				х
Fresno EOC Food Services Senior N	Meals (FMAA	A & City of F	resno)		Х	х	х
Fresno EOC Head Start				Х	Х		х
Other Meal Delivery					Х	х	х
Nikkei Senior Centers		X**	X**				х
Fresno EOC Sanctuary				X*			х
Fresno EOC Soul School							х
Senior Citizens Village		Х					х
Special Events / Non-Profit Charter	x	Х	х	Х			X

RURAL CTSA SERVICES '2017/2018

	IRAN	SPORTATIO	ON I	Meal (Delivery	MAINTENANCE
GENERAL	FI DERI Y	DISABI ED	STUDENT	CONGRE-	HOME-	VEHICLES
OLIVE, OLI	LEDLIKE	DIOMBLED	OTOBERT	- CAIL	DOUND	VEINGERG
		х				х
			Х	х		х
				Х	Х	х
x	Х	Х	Х			х
		GENERAL ELDERLY	X	X	GENERAL ELDERLY DISABLED STUDENT GATE X X X X X X X X X	GENERAL ELDERLY DISABLED STUDENT GATE BOUND X X X X X X X X X

Provides own Driver.

^{**} Urban CTSA provides back-up.

EXHIBIT C DISPATCH WEEKDAY AVERAGE CALL COUNTS

Incoming calls hourly basis

Sample Weekday	Mon.	Tues.	Wed.	Thurs.	Fri.
6:00 -700	26	10	10	26	15
7:00 - 8:00	90	85	90	96	98
8:00 - 9:00	94	87	92	82	88
9:00 - 1000	126	144	119	121	90
10:00 - 11:00	109	114	106	90	93
11:00 - 12:00	81	99	79	100	98
12:00 - 1:00	82	70	104	68	73
1:00 - 2:00	108	98	93	90	84
2:00 - 3:00	72	79	80	80	75
3:00 - 4:00	83	72	54	60	80
4:00 - 5:00	45	45	48	43	32
5:00 - 6:00	10	10	21	7	8

Dispatchers 2-3
on Duty 3-4
4-6
6-9
2-3

Weight We

EXHIBIT D URBAN CTSA RIDERSHIP STATISTICS

		FY 2017-18 (ESTIMATED)	ESTIMATED)		FY 2018-19 (FY 2018-19 (PROJECTED)	
SERVICE DESCRIPTION	TYPE	PASSENGER TRIPS	VEHICLE HOURS	VEHICLE	PASSENGER TRIPS	VEHICLE HOURS	VEHICLE
PASSENGER TRANSPORTATION Senior Programs FMAAA - All routes	Rideshare	4,000	1,600	23,000	4,000	1,600	23,000
Nikkei Senior Citzens Village	Timeshare Rideshare	550	1,000	7,000	550	1,000	7,000
Subfotal Student (School Bus) Programs	7:10	4,960	2,680	30,900	4,960	2,680	30,900
Read Start Subtotal	2000	83,500	7,400	79,000	83,500	7,400	79,000
Disabled Programs Central Valley Regional Center	Timeshare	128,000	37,000	645,000	128,000	37,000	845,000
Subtotal		128,000	37,000	645,000	128,000	37,000	645,000
Low Income/Social Service Programs: Fresho County Calworks Night Transportation	Timeshare	000'9	2,500	84,000	6,000	2,500	84,000
Special Functions (Field Trips)	Timeshare	2,000	920	5,500	2,000	550	5,500
Subtofal		8,000	3,050	89,500	8,000	3,050	89,500
Passenger Totals		224,460	50,130	844,400	224,460	50,130	844,400
SEDVICE DESCRIPTION		PASSENGER	VEHICLE	VEHICLE	PASSENGER	VEHICLE	VEHICLE
	TYPE	MEALS	HOURS	MILES	MEALS	HOURS	MILES
MEAL DELIVERY TRANSPORTATION	Center & Hmbnd.	722.000	7.900	121.000	722,000	006'2	121,000
Delivery Total		722,000	7,900	121,000	722,000	7,900	121,000
FRESNO URBAN CTSA TOTALS		946,460	58,030	965,400	946,460	58,030	965,400

RURAL CTSA RIDERSHIP STATISTICS

		FY 2017-18 (ESTIMATED)	ESTIMATED)		FY 2018-19 (FY 2018-19 (PROJECTED)	
SERVICE DESCRIPTION	TYPE	PASSENGER TRIPS	VEHICLE HOURS	VEHICLE	PASSENGER TRIPS	VEHICLE HOURS	VEHICLE
PASSENGER TRANSPORTATION Ctudent (School Rus) Programs							
Head Start	Consolidate	37,000	2,200	24,000	37,000	2,200	24,000
Disabled Programs							
Central Valley Regional Center	Timeshare	63,000	18,000	317,000	63,000	18,000	317,000
Low Income/Social Service Programs:							
Special Functions	Timeshare	300	150	1,500	300	150	1,500
Subtotal		100,300	20,350	342,500	100,300	20,350	342,500
Passenger Totals		100,300	20,350	342,500	100,300	20,350	342,500
MEAL DELIVERY TRANSPORTATION	Center & Hmbnd. Timeshare	591,000	12,300	282,000	591,000	12,300	282,000
Delivery Total		591,000	12,300	282,000	591,000	12,300	282,000

624,500

32,650

691,300

624,500

32,650

691,300

FRESNO RURAL CTSA TOTALS

URBAN CTSA PERFORMANCE INDICATORS (Estimated and Projected)

FY 2017-18		TOTAL	AL		Cost per	Cost per Cost per Cost per	Cost ner	Trine nor	Trine
SERVICE DESCRIPTION	TRIPS	HOURS	MILES	COSTS*	TRIP	HOUR	MILE	HOUR	MIF
Passenger Transportation	224,460	50,130	844,400	844,400 \$3,410,470	\$15.19	\$68,03	\$4.04	4.5	0.3
Delivery Transportation	722,000	7,900	121,000	\$256,702	\$0,36	\$32.49	\$2.12	91.4	0.9
Totals/ /Average	946,460	58,030	965,400	965,400 \$3,667,172	\$3.87	\$63.19	\$3.80	16.3	1.0
FY 2018-19		TOTAL			Coet nor	100	200	-	
SFRVICE DESCRIPTION	TOIDS	201100		04000	This is		and lend	iad sdiri	rips per
OEIVED DESCRIP HOW	S IN	מאטטה	MILEO	COSIS	TRIP	HOUR	MILE	HOUR	MILE
Passenger Transportation	224,460	50,130	844,400	844,400 \$3,442,023	\$15.33	\$68.66	\$4.08	4.5	0.3
Delivery Transportation	722,000	7,900	121,000	\$259,077	\$0.36	\$32.79	\$2.14	91.4	0.9
Totals/ /Average	946,460	58,030	965.400	965.400 \$3.701.100	\$3.94	\$63.78	43 83	16.3	c.
A Daniel Common	201.010	000'00	300,400	45,701,100	₩2.VI	\$63.78	\$3.83	-	16.3

RURAL CTSA PERFORMANCE INDICATORS (Estimated and Projected)

SERVICE DESCRIPTION TRIPS HOURS MILES COSTS Passenger Transportation 100,300 20,350 342,500 \$1,493,573 Delivery Transportation 591,000 12,300 282,000 \$580,834	200 100 1	100000	2000	1	F
100,300 20,350 591,000 12,300		and their least heir littles heir	COST her	lad sdril	I ribs ber
100,300 20,350 591,000 12,300		HOUR	MILE	HOUR	MILE
100,300 20,350 591,000 12,300					
12,300 282,000	193,573 \$14.89	\$73.39	\$4.36	4.9	0.3
591,000 12,300 282,000					
	580,834 \$0.98	\$47.22	\$2.06	48.0	2.1
					i
Total/Average 691 300 32 650 624 500 2 074 407	174 407 ¢3 00	62 62	60 00	0.70	,

FY 2018-19		TOTAL	AL		Cost per	Cost per Cost per Cost per	Cost per	Trine ner	Trine nor
SERVICE DESCRIPTION	TRIPS	HOURS	MILES	COSTS	TRIP	HOUR	MILE	HOUR	MILE
Passenger Transportation	100,300	20,350	342,500	342,500 \$1,516,661	\$15,12	\$74.53	\$4.43	6.4	0.3
Delivery Transportation	591,000	12,300	282,000	\$589,813	\$1.00	\$47.95	\$2.09	48.0	2.1
Total/Average	691,300	32 650	624 500	2 106 474	63 05	CEA E2	40.07	2,00	7
		000110	0001	11.001.4	00.00	20.100	10.00	7.17	

Depreciation, Capital Costs and FCRTA Transit Numbers not included in above indicators.

		BUDGET	\$0	\$0		0\$			\$1,588,700	53,424	2,500	451,000	153,060	25,000	403,620	2,677,304	1.023.796	0	3,701,100		3,701,100
URBAN CTSA REVENUE (Estimated)	FY 2018-19	1. CAPITAL REVENUE	321 A. FTA Section 5310 16/17 cycle	B.		776 TOTAL CAPITAL REVENUE	2. OPERATING REVENUE	A. Contract Service Revenue	300 1. Central Valley Regional Center		3.	4.	5.	9	7. Fresno County CALWORKS Transportation	TOTAL Operational SERVICE REVENUE	ľ	25.	172 TOTAL OPERATING REVENUE		4,127,948 TOTAL REVENUE
		BUDGET	\$368.621	\$92,155		\$460,776			\$1,580,000	53,424	2,5	451,000	153,060	25,000	403,620	2 668 604	2,000,1	000,088	2 667 172		4,127,9
URBAN CTSA REVENUE	FY 2017-2018	CABITAL REVENUE	A ETA Society 5340 18/17 avola	FTA 5310 Match-T	1 1 1	TOTAL CAPITAL REVENUE	ODERATING REVENUE	-1	1	2 EMAAA Senior Transportation		1.			1	TOTAL OF THE STATE	JIAL Operation	B. TDA / LIF 4.5 (2017/2018)		TOTAL OPERATING REVENUE	TOTAL REVENUE

URBAN CTSA EXPENDITURES

(Estimated)

URBAN CTSA EXPENDITURES

(Projected)

\$0 350,000 954,200 225,000 4,000 7,200 7,000 31,100 50,000 430,000 145,000 15,000 1,296,000 405,000 695,000 2,396,000 40,800 350,900 3,701,100 3,701,100 Budget Total 6 6 69 69 ↔ 63 69 ↔ 6 ₩ 69 69 Θ 69 ы \$0 20 0 \$0 \$0 80 \$0 \$0 5310/5316 FTA FY 2018-2019 \$0 \$0 \$253,183 \$5,208 \$690,249 \$29,514 \$2,894 \$0 \$104,890 \$253,835 \$2,677,304 \$2,677,304 \$292,969 \$502,750 \$1,733,220 \$36,170 \$311,054 \$5,064 \$10,851 \$937,501 \$162,761 \$22,497 SOC SVC FUNDS 662,780 62,239 40,110 1,936 4.149 11,286 1,106 92,066 \$0 118.946 1.992 263,950 358,499 112,031 192,250 8.603 13,831 1,023,796 96,817 \$1,023,796 URBAN LTF 92,155 \$350,000 \$7,200 \$7,000 \$460,776 \$430,000 \$1,287,000 \$4,000 \$350,972 \$4,127,948 \$145,000 \$15,000 \$954,200 \$395,000 \$2,362,000 \$50,000 \$368,621 \$680,000 \$225,000 \$40,800 \$31,173 \$3,667,172 Budget Total 92,155 \$0 \$460,776 \$0 \$460,776 \$368,621 \$0 \$0 5310/5316 FTA FY 2017-2018 0 \$0 \$5,239 \$2,668,604 \$0 \$254,695 \$0 \$105,517 \$10,916 \$694,371 \$936,551 \$287,442 \$494,837 \$1,718,829 \$163,733 \$29,690 \$22,685 \$255,403 \$2,668,604 \$312,911 \$5,094 \$36,385 \$2,911 SOC SVC FUNDS \$95,305 \$39,483 \$61,267 \$8,488 \$0 \$1,906 \$4,084 \$1,089 \$95,569 \$259,829 \$350,449 \$643,171 \$11,110 \$13,615 \$998,568 \$998,568 \$117,089 \$0 \$1,961 \$107,558 \$185,163 URBAN LTF * toll credits to be used for 15/16 5310 match (3) Depreciation/Interest/Vehicles TOTAL DIRECT OPER EXPENSES (2) Maintenance/Registration B. Supervision/Dispatch/Admin. A. Fresno EOC Administration TOTAL PERSONNEL EXPENSES TOTAL OPERATING EXPENSES (7) Contingency-Fuel/Misc. TOTAL CAPITAL EXPENSES B. Direct Operating Costs 3. TRANSIT PERSONNEL TOTAL ADMIN EXPENSES TOTAL EXPENDITURES 2. DIRECT OPERATING B. Telephone/Utilities A. FTA Section 5310 A. Service Contracts (5) Uniform Costs (6) Radio Service 4. ADMINISTRATION C. Fringe Benefits D. Miscellaneous (4) Insurance C. Supplies (1) Fuel CATEGORIES A. Drivers CAPITAL E. Audit

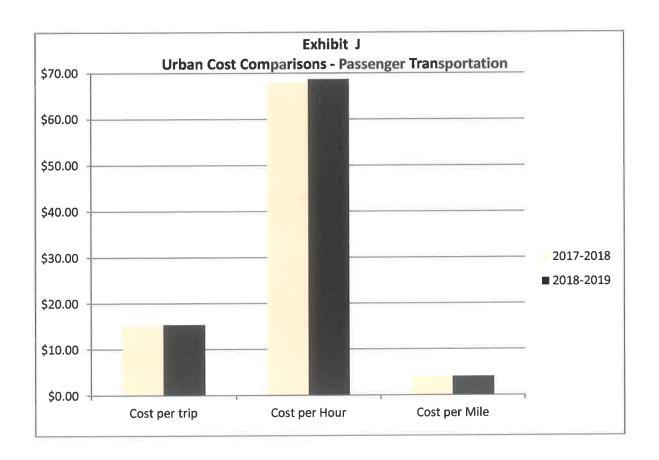
RURAL CTSA REVENUE

RURAL CTSA REVENUE

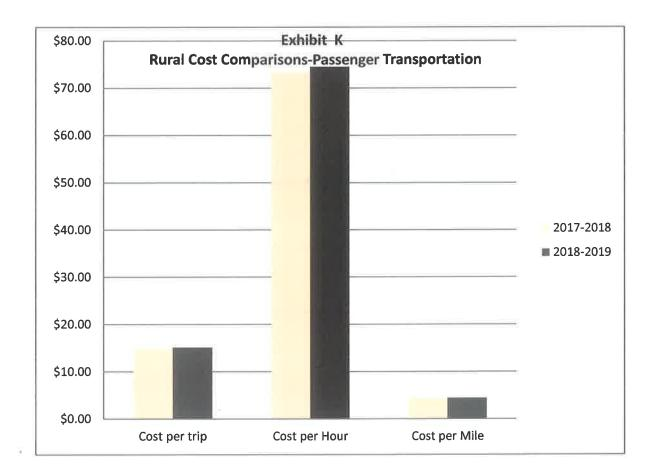
Estimated		(Projected)	
FY 2017-18		FY 2018-19	
1 CAPITAL REVENUE	Budget	1. CAPITAL REVENUE	Budget
1		TDA / LTF 4.5	\$0
Social Service Revenue -		Social Service Revenue -	\$0
TOTAL CAPITAL REVENUE	0\$	TOTAL CAPITAL REVENUE	\$0
2. OPERATING REVENUE		2. OPERATING REVENUE	
		A. Contract Service Revenue:	
1 Central Valley Regional Center	\$1,207,300	Central Valley Regional Center	\$1,223,600
2 Fresno FOC Headstart - Transportation	\$130,000	2. Fresno EOC Headstart - Transportation	\$132,600
	\$200,000	3. Fresno EOC Meal Delivery- All	\$200,000
	\$25,000	4. Special Trips	\$25,000
1			
TOTAL SERVICE REVENUE	\$1,562,300	TOTAL SERVICE REVENUE	\$1,581,200
B. TDA/LTF4.5	\$512,107	B. TDA/LTF4.5	\$525,274
	\$0		
TOTAL OPERATING REVENUE	\$2,074,407	TOTAL OPERATING REVENUE	\$2,106,474
TOTAL REVENIIE	\$2,074,407	\$2.074,407 TOTAL REVENUE	\$2,106,474
יסואר אוייייייי			

RURAL CTSA EXPENDITURES

\$699,200 \$90,000 \$5,000 \$4,200 \$23,000 \$10,000 \$10,094 \$2,180 \$10,000 \$ \$2,106,474 \$2,106,474 \$165,000 \$250,000 \$175,000 \$10,000 \$675,000 \$205,000 \$347,000 \$1,227,000 \$125,000 \$180,274 Budget Total RURAL CTSA EXPENDITURES \$0 \$0 \$0 0\$ \$0 \$0 \$0 **SEC 16** FTA FY 2018-19 Projected \$73,678 \$4,093 \$3,438 \$1,785 \$0 \$8,263 \$1,581,201 \$0 \$0 \$204,662 \$143,264 \$0 \$437,323 \$552,588 \$167,823 \$1,004,483 \$18,829 \$8,186 \$0 \$139,395 \$1,581,201 \$8,186 \$284,071 \$102,331 SOC SVC FUNDS \$31,736 \$37,177 \$525,274 20 \$165,000 206\$ \$762 \$122,412 \$62,929 \$222,517 \$22,669 \$4,171 \$1,814 \$1,831 \$395 \$10,000 \$40,879 \$525,274 \$45,338 \$16,322 \$1,814 \$261,877 RURAL LTF \$175,000 \$90,000 \$5,000 \$699,200 \$23,000 \$10,000 80 \$0 \$4,200 \$650,000 \$10,027 \$2,180 \$10,000 \$2,074,407 \$165,000 \$250,000 \$200,000 \$1,195,000 \$125,000 \$2,074,407 \$10,000 \$345,000 \$180,207 Budget Total \$0 \$0 \$0 80 \$0 \$0 \$0 FTA SEC 16 FY 2017-18 Estimated \$4,113 \$3,455 \$982,911 \$18,918 \$8,225 \$8,248 \$1,793 80 \$74,027 \$439,390 \$1,562,300 \$1,562,300 \$0 \$0 \$205,630 \$143,941 \$0 \$8,225 \$534,638 \$164,504 \$283,769 \$102,815 \$139,999 SOC SVC FUNDS \$745 \$35,496 \$61,231 \$512,107 \$512,107 \$0 \$31,059 \$15,973 \$4,082 \$1,775 \$887 \$259,810 \$115,362 \$1,779 \$10,000 \$44,370 \$1,775 \$212,089 \$22,185 \$387 \$40,207 \$165,000 RURAL LTF A. Service Contracts-FCRTA Augmentation (7) Contingency - Fuel Inflation/misc. (3) Depreciation/Interest/Vehicles TOTAL DIRECT OPER. EXPENSES (2) Maintenance/Registration A. Fresno EOC Administration TOTAL PERSONNEL EXPENSES TOTAL OPERATING EXPENSES TOTAL CAPITAL EXPENSES B. Direct Operating Costs F. FCRTA Administration B. Supervision/Dispatch TOTAL ADMIN EXPENSES 3. TRANSIT PERSONNEL 2. DIRECT OPERATING TOTAL EXPENDITURES B. Telephone/Utilities (5) Uniform Costs (6) Radio Service 4. ADMINISTRATION C. Fringe Benefits D. Miscellaneous (4) Insurance C. Supplies CATEGORIES A. Vehicles A. Drivers 1. CAPITAL E. Audit

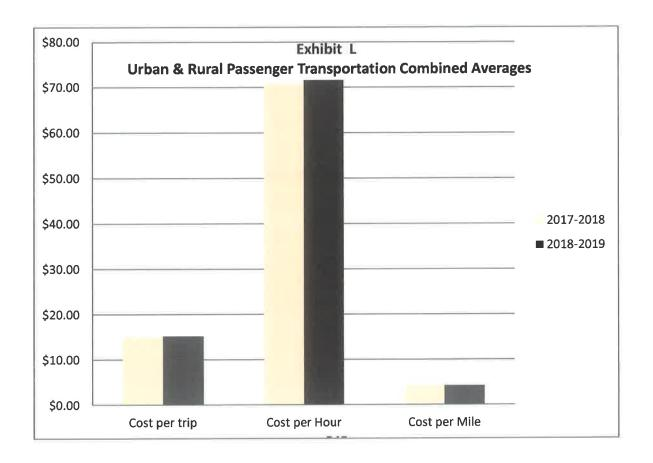


Make the second second



40000

Section 4



			and the same of th	Mark In Co.
a				
				*1
		9		